

Premium Presentation Furniture Professional Ceiling Loudspeakers

Catalog 18





Professional Loudspeaker Systems for Ceilings, Walls and Near Field Applications 3
CS Series Downward Firing Loudspeakers for 2x2 Ceiling Grids4-7CSD Series Perimeter Firing Loudspeakers for 2x2 Ceiling Grids8-12WM Series Retrofit Wall Mount Loudspeakers13-15WMBB Series Pre-Construction Wall Mount Loudspeakers with Backboxes16-18Near Field Loudspeakers19-2170 Volt Transformers For Distributed Sound Systems22How to Wire a 70 Volt Sound System23
Presentation Furniture 24
How to Order Presentation Furniture
Essential Line Lecterns26-27Essential Line Credenzas28-29Essential Line Presentation Desks30-31Essential Line Presenter's Carts32-33Essential Line Equipment Rack Enclosures33
Premier Line Lectern Styles34-35Premier Line Pedestal Lecterns36Premier Line Table Top Lecterns36ADA Style Lecterns37
Wood and Laminate Finish Options38-39Premier Line À La Carte Options40-45Electrical Height Adjustment Options46
Corporate, Government and Educational Identity
Premier Line Lecterns48-64Premier Line Lecterns with Sound Systems65Premier Line Desks for Mixing Consoles66Premier Line Large Lectern Workstations67-68Premier Line Credenzas69-73Premier line Presentation Desks74-78Premier Line Presenter's Carts78-79Premier Line Conference Tables80-82
More Premier Line Furniture





or more than 30 years, KSI Professional has been manufacturing professional loudspeaker systems known for their unique style, accurate acoustical design and unsurpassed performance. Today's digital audio visual systems require even more from your loudspeakers. Our state-of-the-art manufacture and design technology assures you that KSI loudspeakers will meet and exceed your highest expectations.

Thousands of KSI Professional loudspeaker systems have been installed successfully in many of the world's top corporations, government facilities, institutions of higher learning and private residences.

#### Series IV KSI Loudspeakers utilize State-of-the-art Components

All KSI Series IV loudspeakers share the same components allowing them to be used in perfect unison with each other. Our 5.25" through 8" bass mid transducers offer smooth midrange performance with powerful bass response through the use of our optimally tuned passive radiators. 10" and 12" transducers offer solid powerful bass response in optimally vented enclosures. High frequencies are handled by 1" soft dome, 1" titanium or 25mm horn loaded fabric dome transducers. When combined with premium grade crossover devices and rock solid cabinet construction, all KSI loudspeakers offer unbelievable sound guality, wide and even dispersion, very wide frequency response and high power capacity.

#### Series IV Wall Mount Loudspeakers

When upscale facilities require high end wall mount loudspeakers, KSI Series IV loudspeakers are the solution for superb performance. Our retrofit wall mount systems are designed to quickly and easily install in drywall and other flat substrates. Preconstruction models feature "quiet" backboxes yielding the same high end performance as our ceiling mount and near field loudspeakers. After installation, only the grille is visible assuring a sleek, clean appearance.

#### Series IV 2x2 Ceiling Mount Loudspeakers

From our 12-1CS subwoofer to our best selling 8081-CS, all KSI Series IV 2x2 ceiling loudspeakers offer smooth and powerful performance, and give you a wide range of choices for lecture halls, conference rooms, a-v theatres, and any installation demanding superb sound quality with pleasing architectural appearance.

All KSI Series IV 2x2 ceiling loudspeakers are engineered with the "quietest" backboxes in the industry. This is essential in noise sensitive environments with open ceilings. All KSI 2x2 loudspeakers come complete with an acoustically transparent grille and the easy to install package is delivered completely assembled to save you time and money.

#### Series IV Near Field Loudspeakers

Using the same premium components as our other loudspeakers, KSI Near Field Loudspeakers will meet the demands of today's digital technology. KSI's solution is ideal for any installation demanding superb sound quality and high performance. Audio visual theatres, high tech conference rooms and private residences are great benefactors of KSI's Near Field Loudspeakers.





CS Series IV 2x2 Downward Firing

Ceiling Mount Loudspeakers

**KSI** CS Series IV downward firing ceiling mount loudspeakers offer an unbelievable audio experience. All models provide wide frequency response with extended low end response, high power capacity and wide even dispersion. Applications include corporate, educational, government & retail installations. Installation is fast and easy without cutting tiles and subsequent cleanup.

CS Series IV loudspeakers are incredibly easy to install. Just follow these simple instructions.

- Remove the ceiling tile where you want to place your CS loudspeaker. Remove a second ceiling tile for wiring purposes. See number 1.
- > Screw the supplied hooks to the rear of the loudspeaker as in number 2.
- Place the grille into the grid first. Slide the CS loudspeaker up the other opening and rest it on the grille. See number 3.
- Make the wire connections to the electrical input & attach the hooks to the structure above as in number 4. Make absolutely sure all connections meet all local electrical codes. Replace the open tile as in numbers 5 and 6.



801-C



6061-CS





8081-CS


8081-CS-HP





101-CS-HP

12-1CS



#### KSI CS Downward Firing Loudspeakers Feature

- > A clean flush mount profile
- Sealed backboxes minimizes sound transmission in the ceiling cavity
- > Easy retrofit of "CAN" style speakers
- > White acoustically transparent grilles
- > 8 ohm input
- > Optional 70 volt transformers



As an option for plenum spaces and building code requirements, all KSI CS and CSD models are optionally available fabricated from Class 1 Duraflake® fire retardant particle board.

www.ksipro.com Email ksi@ksipro.com 410-383-2167 FAX 410-383-7573

< 4 >










The *KSI Series IV 801-C* 2x2 grid ceiling mount loudspeaker is a flat panel loudspeaker designed for mounting in 2x2 grid ceilings. The *801-C* features super quick installation, smooth frequency response and pleasing architectural appearance.

The **801-C** offers smooth midrange performance with smooth bass response through the use of our 8" bass-mid transducer. Our 8" transducer provides accurate voice reproduction for improved intelligibility not found in competitive loudspeakers. Our 1" fabric dome tweeter gives the **801-C** smooth and wide frequency response with moderate power capacity. Since no backbox is employed in the **801-C**, the ceiling cavity above acts as the enclosure to baffle the transducers. The rear of the baffle is covered with acoustical dampening material to aid in smoothing the frequency response when used in large ceiling volumes. This makes the **801-C** ideal for large distributed systems when a very cost effective and quick to install loudspeaker is desired. The **801-C** is also available fabricated from Duraflake fire rated particle board by ordering part number **801-C-FR**.

### 6061-CS, 6061-CS-FR



The *KSI Series IV 6061-CS* 2x2 grid ceiling mount loudspeaker is a smaller version of our popular 8081-CS loudspeaker. The *6061-CS* is only 3-3/4" deep making it a good choice for ceilings with limited space, and it's right at home in any installation demanding superb sound quality with pleasing architectural appearance.

The **6061-CS** offers smooth midrange performance with smooth bass response through the use of our 6-1/2" bass-mid transducer and 8" optimally tuned passive radiator. Our 6-1/2" transducer features a paper laminated cone with a large 1-1/2" edgewound voice coil and a vented magnet structure. This transducer renders exceptional voice reproduction for greatly improved intelligibility. The addition of our 1" pure titanium dome tweeter gives the 6061-CS outstanding clarity and coherence along with wide frequency response and wide dynamic range. The use of high quality filter components assures a smooth transition at the crossover frequency. To further enhance the low frequency and midrange reproduction of the 6061-CS, the backbox employs our anti-resonance fabrication. This construction technique utilizes our state of the art CNC machinery to give us an incredibly strong, vibration free and low weight enclosure, greatly improving the sound quality over the entire spectrum. The 6061-CS offers wide and evenly controlled dispersion, outstanding clarity and coherence, with wide frequency response and a 100 watt power capacity. The 6061-CS is also available fabricated from Duraflake fire rated particle board by ordering part number 6061-CS-FR.












The *KSI Series IV 8081-CS* 2x2 grid ceiling mount loudspeaker is our most popular model featuring a unique and innovative design in a very cost effective package. It's right at home in any installation demanding superb sound quality with pleasing architectural appearance.

The 8081-CS offers smooth midrange performance with powerful bass response through the use of our 8" bass-mid transducer and 10" optimally tuned passive radiator. Our 8" transducer features a paper laminated cone with a large 1-1/2" edgewound voice coil and a vented magnet structure. This provides superb voice reproduction for greatly improved intelligibility not found in competitive loudspeakers. Coupling this to our 1" pure titanium dome tweeter gives the **8081-CS** outstanding clarity and coherence along with wide frequency response and wide dynamic range. The use of high guality filter components assures a smooth transition at the crossover frequency. To further enhance the low frequency and midrange reproduction of the 8081-CS, the backbox employs our anti-resonance fabrication. This construction technique utilizes our state of the art CNC machinery to give us an incredibly strong, vibration free and light weight enclosure, greatly improving the sound quality over the entire spectrum. The 8081-CS offers wide and evenly controlled dispersion, outstanding clarity and coherence, wide frequency response and a 100 watt power capacity. The 8081-CS is also available fabricated from Duraflake fire rated particle board by ordering part number 8081-CS-FR.

#### 8081-CS-HP, 8081-CS-HP-FR




The *KSI Series IV 8081-CS-HP* 2x2 grid ceiling mount loudspeaker is a high performance high fidelity loudspeaker designed for today's digital environment. The *8081-CS-HP* is the companion to our *8081-CSD-HP* making it a perfect choice for high end installations which demand superb sound quality with pleasing architectural appearance.

he Series IV 8081-CS-HP offers smooth midrange performance with powerful bass response through the use of our cast frame 8" bass mid transducer and 10" optimally tuned passive radiator. Our 8" transducer features a lightweight mica filled cone providing exceptional voice and music intelligibility. High frequencies are handled by our 25mm horn loaded dome tweeter, providing very smooth upper octave response for an "open" sound quality with wide dynamic range. We have improved our proprietary filter network using very high tolerance components which are inaudible at the crossover frequency. This provides outstanding clarity and coherence with very wide frequency response and high power capacity. To further enhance the low frequency and midrange performance, we have included our anti-resonance fabrication for the backbox enclosure. Our state of the art CNC machinery gives us the ability to produce an incredibly strong, vibration free low weight enclosure. The 8081-CS-HP is also available fabricated from Duraflake fire rated particle board by ordering part number 8081-CS-HP-FR.









The *KSI Series IV 101-CS-HP* 2x2 grid ceiling mount loudspeaker is a high performance, high power loudspeaker for premium audio environments. The *101-CS-HP* is capable of high output with very low distortion, making it ideal for any installation demanding superb acoustical properties with pleasing architectural appearance.

The **101-CS-HP** offers smooth midrange performance with powerful bass response through the use of our cast frame 10" bass-mid transducer and optimally tuned vented enclosure. This transducer features a lightweight mica filled cone with a rubber surround, a 2" edgewound voice coil and a huge vented magnet structure. This combination provides exceptional voice and music intelligibility, so important where vocal articulation is of paramount concern. High frequencies are handled by our 25mm horn loaded dome transducer, providing very smooth upper octave response for an "open" sound quality with wide dynamic range. We have improved our proprietary filter network using very high tolerance components which are inaudible at the crossover frequency. This provides outstanding clarity and coherence with very wide frequency response and high power capacity. Our state of the art CNC machinery gives us an incredibly strong, vibration free and low weight enclosure, greatly improving the sound quality over the entire spectrum. As a result, the **101-CS-HP** yields wide and evenly controlled dispersion, outstanding clarity and coherence and very wide frequency response with high power capacity. The **101-CS-HP** is also available fabricated from Duraflake fire rated particle board by ordering part number 101-CS-HP-FR.





The *KSI* 12-1CS Series *IV* ceiling mount subwoofer is the ideal choice for extended low frequency reproduction when mounting in a 2x2 grid is specified. As with all *KSI* ceiling mount loudspeakers, the **12-1CS** offers exceptional performance, solid bass response and high dynamic range.

The *KSI* 12-1CS features our high power 1258-8 12" cast frame transducer producing very smooth extended low frequency reproduction in a small enclosure that is a requirement of a 2x2 grid mounting system. The 1258-8 features a 2" high temperature voice coil and powerful magnet structure, making the **12-1CS** highly efficient at converting electrical energy into acoustical energy. To enhance performance, the **12-1CS** incorporates an optimally vented, stiff and lightweight enclosure. To provide the best performance, the **12-1CS** should be connected to a high quality power amplifier and an active crossover. The recommended crossover frequency should be no higher than 250 hz. The **12-1CS** is also available fabricated from Duraflake fire rated particle board by ordering part number **12-1CS-FR**.







CSD Series IV 2x2 Perimeter Firing

**KSI** CSD Series IV directional firing ceiling mount loudspeakers offer a unique wedge design that hangs below the ceiling grid, providing very wide horizontal dispersion. All CSD Series IV loudspeakers are ideal for front of room applications, perimeter surround applications, or any situation requiring a focused sound field. Installation is fast and easy without cutting tiles and subsequent cleanup.



6061-CSD

CSD Series IV loudspeakers are easy to install, just follow these simple instructions.


- ➢ Remove the ceiling tile where you want to place your CSD loudspeaker. Remove a second ceiling tile for wiring purposes.
- > Screw the supplied hooks to the rear of the loudspeaker, as in number 1.
- Slide the CSD loudspeaker up through the other opening and rest it on the grid. See number 2. The loudspeaker should look as it does in number 3.
- Make the wire connections to the electrical input & attach the hooks to the structure above. Make absolutely sure all connections meet all local electrical codes. Snap on the grille and replace the other tile.



8081-CSD



<sup>8081-</sup>CSD-HP



#### KSI CSD Perimeter Firing Loudspeakers Feature

- A unique wedge design which hangs below the ceiling grid
- Directional sound fields
- Front screen sound applications
- > Optional swivel mount creates a sound field independent of the grid
- > 8 ohm input
- > Optional 70 volt transformers



As an option for plenum spaces and building code requirements, all KSI CS and CSD models are optionally available fabricated from Class 1 Duraflake® fire retardant particle board.

www.ksipro.com Email ksi@ksipro.com 410-383-2167 FAX 410-383-7573

< 8 >





## CSD-SW Series IV Swivel Directional Firing

Ceiling Mount Loudspeakers



>

Three models to choose from




KSI CSD Swivel Directional Firing Loudspeakers Feature

- Same as the CSD series with the addition of a swivel mount
- Provides an opportunity to refine the directionality of your design without the constraints of the ceiling grid
- Ideal as a solution for limited space above the ceiling grid, only requires 2 inches above the grid

As an option for plenum spaces and building code requirements, all KSI CS and CSD models are optionally available fabricated from Class 1 Duraflake® fire retardant particle board.








The *KSI Series IV 6061-CSD* is the companion to our *6061-CS* and a smaller version of our popular *8081-CSD*. KSI's unique and innovative loudspeakers are right at home in corporate, government, institutional and retail installations which benefit from the superb sound quality and pleasing architectural appearance.

The 6061-CSD offers smooth midrange performance with powerful bass response through the use of our 6.5" bass-mid transducer and 8" optimally tuned passive radiator. KSI's 6.5" transducer renders exceptional voice reproduction for improved intelligibility. The addition of our 1" pure titanium dome tweeter produces exceptionally clean sound reproduction and wide frequency response with moderate power To further enhance the low frequency and midrange capacity. performance of the 6061-CSD, the backbox features our anti-resonance construction. Our state of the art CNC machinery gives us the ability to produce an incredibly strong, vibration free and light weight enclosure, which areatly improves sound quality over the entire spectrum. The front baffle is precisely angled to render accurate imaging and spatial detail, which assures faithful reproduction of dialogue and complex digital audio when used in a left, center and right configuration for video. The 6061-CSD is also available fabricated from Duraflake fire rated particle board by ordering part number 6061-CSD-FR.



## 6061-CSD-SW, 6061-CSD-SW-FR

The *KSI 6061-CSD-SW* 2x2 grid adjustable swivel ceiling mount loudspeaker is a high fidelity loudspeaker and the companion to our popular 6061-CSD and 6061-CS. The unique and innovative design of the 6061-CSD-SW makes it a perfect choice for corporate, government, retail and any installation demanding superb sound quality with pleasing architectural appearance.

The **6061-CSD-SW** allows the user precise control of the acoustical sound field through the use of KSI's innovative adjustable swivel mounting system. Our standard 2x2 CSD loudspeakers have been limited to the alignment of the ceiling grid to determine which direction they project. Now, you can adjust the loudspeaker around a 90 degree center axis, thereby guaranteeing optimal acoustical performance. Adjustments are made simple and quick with the use of a standard hex wrench. Once the angle of adjustment has been determined, the installer simply tightens a single securing bolt to lock the **6061-CSD-SW** in place. The **6061-CSD-SW** is also available fabricated from Duraflake fire rated particle board by ordering part number **6061-CSD-SW-FR**.










The *KSI Series IV 8081-CSD* 2x2 grid ceiling mount loudspeaker is a high fidelity loudspeaker and the companion to our popular 8081-*CS*. The unique and innovative design of the 8081-*CSD* makes it a perfect choice for corporate, government, retail and any installation demanding superb sound quality with pleasing architectural appearance.

The **8081-CSD** offers smooth midrange performance with powerful bass response through the use of our 10" optimally tuned passive radiator. Our 8" transducer provides superb voice reproduction for greatly improved intelligibility not found in competitive loudspeakers. Coupling this to our 1" titanium dome tweeter gives the 8081-CSD outstanding clarity and coherence along with wide frequency response and moderate power capacity. To further enhance the low frequency and midrange performance of the 8081-CSD, we have included our antiresonance fabrication for the backbox enclosure. Our state of the art CNC machinery gives us the ability to produce an incredibly strong, vibration free and low weight enclosure, which greatly improves sound guality over the entire spectrum. The front baffle is precisely angled to render accurate imaging and spatial detail, which assures faithful reproduction of dialogue and complex digital audio when used in a left, center and right configuration for video. The 8081-CSD is also available fabricated from Duraflake fire rated particle board by ordering part number 8081-CSD-FR.



## 8081-CSD-SW, 8081-CSD-SW-FR

The *KSI 8081-CSD-SW* 2x2 grid adjustable swivel ceiling mount loudspeaker is a high fidelity loudspeaker and the companion to our popular 8081-CSD. The unique and innovative design of the 8081-*CSD-SW* makes it a perfect choice for corporate, government, retail and any installation demanding superb sound quality with pleasing architectural appearance.


The **8081-CSD-SW** allows the user precise control of the acoustical sound field through the use of KSI's innovative adjustable swivel mounting system. Up until now, our 2x2 CSD loudspeakers have been limited to the alignment of the ceiling grid to determine which direction they fire. Now, you can adjust the loudspeaker around a 90 degree center axis, thereby guaranteeing optimal acoustical performance. Adjustments are made simple and quick with the use of a standard hex wrench. Once the angle of adjustment has been determined, the installer simply tightens a single securing bolt to lock the **8081-CSD-SW** in place. The **8081-CSD-SW** is also available fabricated from Duraflake fire rated particle board by ordering part number **8081-CSD-SW-FR**.








Series IV 2x2 Ceiling Mount Loudspeaker



The *KSI Series IV 8081-CSD-HP* 2x2 grid ceiling mount loudspeaker is a high performance high fidelity loudspeaker designed for today's digital environment. The *8081-CSD-HP* is the companion to our *8081-CS-HP* making it a perfect choice for high end installations which demand superb sound quality with pleasing architectural appearance.

The Series IV 8081-CSD-HP offers smooth midrange performance with powerful bass response through the use of our cast frame 8" bass mid transducer and 10" optimally tuned passive radiator. Our 8" transducer features a lightweight mica filled cone providing exceptional voice and music intelligibility. High frequencies are handled by our 25mm horn loaded dome tweeter, providing very smooth upper octave response for an "open" sound quality with wide dynamic range. We have improved our proprietary filter network using very high tolerance components which are inaudible at the crossover frequency. This provides outstanding clarity and coherence with very wide frequency response and high power capacity. To further enhance the low frequency and midrange performance, we have included our anti-resonance fabrication for the backbox enclosure. Our state of the art CNC machinery gives us the ability to produce an incredibly strong, vibration free low weight enclosure. The front baffle is precisely angled to render accurate imaging and spatial detail, which assures faithful reproduction of dialogue and complex digital audio when used in a left, center and right configuration for video. The 8081-CSD-HP is also available fabricated from Duraflake fire rated particle board by ordering part number 8081-CSD-HP-FR.

### 8081-CSD-HP-SW, 8081-CSD-HP-SW-FR



The *KSI Series IV 8081-CSD-HP-SW* 2x2 grid adjustable swivel ceiling mount loudspeaker is a high performance loudspeaker and the companion to our popular *8081-CS-HP*. The unique and innovative design of the *8081-CSD-HP-SW* makes it a perfect choice for corporate, government, retail and any installation demanding superb sound quality with pleasing architectural appearance.

The **8081-CSD-HP-SW** allows the user precise control of the acoustical sound field through the use of KSI's innovative adjustable swivel mounting system. Now, you can adjust the loudspeaker around a 90 degree center axis, thereby guaranteeing optimal acoustical performance. Adjustments are made simple and quick with the use of a standard hex wrench. Once the rotation has been determined, the installer simply tightens a single securing bolt to lock the **8081-CSD-HP-SW** in place. The **8081-CSD-HP-SW** is also available fabricated from Duraflake fire rated particle board by ordering part number **8081-CSD-SW-FR**.








WM Series IV Retro-fit Wall/Ceiling Mount Loudspeakers

**KSI** Series IV Wall Mount Loudspeakers offer traditional KSI performance, all in an easy to install package. The 501-WM, 601-WM, 801-WM and 811-WMHP Series IV loudspeakers are designed to quickly mount in existing flat substrates up to 2" thick. All wall mount models work seamlessly with all other KSI loudspeakers, providing ultimate flexibility for your audio environment.

WM Series IV wall mount loudspeakers are easy to install. Just follow these simple instructions.

- > Tape the cutout template to the wall at the desired location, Make sure the template is level and plumb. See pictures 1 and 2.
- Use a drywall saw and cut out the template for the model loudspeaker you have. See picture 3.
- Add fiberglass insulation (not included) into the wall cavity and pull the wires through the opening. See picture 4.
- Connect the wires on the loudspeaker to the wires in the wall using wire nuts. See picture 5.
- Place the loudspeaker into the opening and tighten the four screws on the clamps. See pictures 6 and 7. Snap on the grille.



811-WM-HP















#### KSI WM Retro-fit Wall Mount Loudspeakers Feature

- > Quick installation
- Two clamp mounting for drywall and other flat substrates
- Superb sound quality
- > 8 ohm input
- > Optional 70 volt transformers





8






Retro-fit Wall/Ceiling Mount Loudspeaker



The *KSI Series IV 501-WM* is our smallest wall mount loudspeaker and is designed for fast & easy mounting in drywall and other flat substrates. It is designed for retrofit applications in existing substrates, hence the absence of a backbox. It's a perfect choice for corporate, government, retail and private residences requiring wall & ceiling mounted loudspeakers with high end performance and pleasing architectural appearance.

The **501-WM** offers smooth midrange and bass response through the use of our 5.25" bass-mid transducer. Our 5.25" transducer provides exceptional voice reproduction making the **501-WM** a great loudspeaker for video and dialogue applications. Our 1" pure titanium dome tweeter gives the **501-WM** outstanding clarity and coherence with wide frequency response and even controlled dispersion. Mounting is fast & easy with our continuous compression clamps. After a cutout of 10" h x 6" w is made, fiberglass dampening should be added to the wall cavity to provide smoother frequency response. Simply wire the **501-WM**, place it through the opening, tighten the clamps and snap on the grille.

#### 601-WM



The *KSI Series IV 601-WM* is a mid sized wall mount loudspeaker designed for fast & easy mounting in drywall and other flat substrates. It is designed for retrofit applications in existing substrates, hence the absence of a backbox. It's a perfect choice for corporate, government, retail and private residences requiring wall & ceiling mounted loudspeakers with high end performance and pleasing architectural appearance.

The **601-WM** offers smooth midrange and bass response through the use of our 6.5" bass-mid transducer. Our 6.5" transducer provides exceptional voice reproduction making the **601-WM** a fine loudspeaker for video and dialogue applications. Our 1" pure titanium dome tweeter gives the **601-WM** outstanding clarity and coherence with wide frequency response and even controlled dispersion. Mounting is fast & easy with our continuous compression clamps. After a cutout of 12" h x 7" w is made, fiberglass dampening should be added to the wall cavity to provide smoother frequency response. Simply wire the **601-WM**, place it through the opening and tighten the clamps. Snap on the grille and you're finished! This fast installation procedure is ideal for facilities where down time is of paramount concern.





Retro-fit Wall/Ceiling Mount Loudspeaker



The *KSI Series IV 801-WM* is the wall mount companion to our popular *801-C* for fast & easy mounting in drywall and other flat substrates. It is designed for retrofit applications in existing substrates, hence the absence of a backbox. It's a perfect choice for corporate, government, retail and private residences requiring wall & ceiling mounted loudspeakers with high end performance and pleasing architectural appearance.

The **801-WM** offers smooth midrange and bass response through the use of our 8" bass-mid transducer. Our 8" transducer provides exceptional voice reproduction making the **801-WM** a fine loudspeaker for video, music and dialogue applications. Our 1" pure titanium dome tweeter gives the **801-WM** outstanding clarity and coherence with wide frequency response and even controlled dispersion. Mounting is fast & easy with our continuous compression clamps. After a cutout of 14" h x 9"w is made, fiberglass dampening should be added to the wall cavity to provide smoother frequency response. Simply wire the **801-WM**, place it through the opening and tighten the clamps. This fast installation procedure is ideal for facilities where down time is of paramount concern.

#### 811-WM-HP



The *KSI Series IV 811-WM-HP* is a high performance wall mount loudspeaker designed for fast & easy mounting in drywall and other flat substrates. It is designed for retrofit applications in existing substrates, hence the absence of a backbox. It's a perfect choice for corporate, government, retail and private residences requiring wall mounted loudspeakers with high end performance and pleasing architectural appearance.

The **811-WM-HP** offers smooth midrange and bass response through the use of our 8" cast frame bass-mid transducer. This 8" transducer features a lightweight mica filled cone providing exceptional voice and music intelligibility. High frequencies are handled by our 25mm horn loaded dome tweeter. This high end transducer provides very smooth upper octave response for an "open" sound quality with wide dynamic range. We have improved our proprietary filter network using very high tolerance components which are inaudible at the crossover frequency. This provides outstanding clarity and coherence with very wide frequency response and high power capacity. This careful attention to detail has led to a loudspeaker with outstanding clarity and coherence along with very wide frequency response and high power capacity. Mounting is fast & easy with our continuous compression clamps. After a cutout of 14" h x 9" w is made, fiberglass dampening should be added to the wall cavity to provide smoother frequency response. Simply wire the 811-WM-HP, place it through the opening and tighten the clamps. Snap on the grille and you're finished! This fast installation procedure is ideal for facilities where down time is of paramount concern.

www.ksipro.com Email ksi@ksipro.com 410-383-2167 FAX 410-383-7573





501-WMBB

801-WMBB

Wall/Ceiling Mount Loudspeakers


601-WMBB

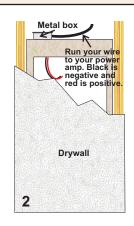
811-WMBB-HP


The KSI 501-WMBB, 601-WMBB, 801-WMBB and 811-WMBB-HP feature sealed backboxes yielding the same high performance as our 2x2 ceiling loudspeakers. Backboxes are designed to mount in either 2x4 or 2x6 wall cavities on 16" centers. Only the grille is visible when the installation is complete.

WMBB Series IV wall/ceiling mount loudspeakers are easy to install. Just follow these simple instructions.

- > Remove the baffle from the backbox and set aside.
- > Mount the backbox between two studs 16" on center. See number 1.
- > Use a metal box and make the wire connection to the backbox. You can now drywall over the backbox. See number 2.
- > Use a drywall saw and cut out along the opening in the backbox. See number 3.
- > Connect the wires from the baffle to the wires in the backbox using the wire nuts. Make sure the connection is secure. See number 4.
- > Screw the baffle onto the backbox. Make certain the baffle is plumb and level as in number 5. Snap on the grille.









#### KSI WMBB Pre-Construction Wall Mount Loudspeakers Feature

- Sealed backboxes
- Sized for 2x4 and 2x6 16" center wall cavities
- > Superb sound quality
- > 8 ohm input
- Optional 70 volt transformers



www.ksipro.com Email ksi@ksipro.com 410-383-2167 FAX 410-383-7573

Δ


5

< 16 >






Pre-Construction Wall/Ceiling Mount Loudspeaker



The *KSI Series IV 501-WMBB* is the smallest loudspeaker in our line of Series IV wall mount loudspeakers. It is designed for clean mounting in drywall and other flat substrates. It's the perfect choice for corporate, government, retail, private residences and any installation demanding superb sound quality with pleasing architectural appearance.

The **501-WMBB** offers smooth midrange and bass response through the use of our 5.25" bass-mid transducer and 8" optimally tuned passive radiator. Our 5.25" transducer faithfully reproduces the midrange frequencies so critical for voice and dialogue applications. Coupling this to our 1" pure titanium dome tweeter gives the **501-WMBB** outstanding clarity and coherence along with wide frequency response and moderate power capacity. The backbox is designed to mount into a 2x4 wall cavity on 16" centers prior to the drywall installation. The drywall installer simply trims out the backbox opening as with any light fixture or outlet. After painting and finishing of the drywall, the **501-WMBB** baffle can be quickly reinstalled into the opening to complete the job. The **501-WMBB** is available with its backbox fabricated from Duraflake fire rated particle board by ordering part number **501-WMBB-FR**.

#### 601-WMBB, 601-WMBB-FR



The *KSI Series IV 601-WMBB* is a mid sized wall mount loudspeaker with a rear backbox designed for clean mounting in drywall and other flat substrates. It's a perfect choice for corporate, government, retail, private residences and any installation demanding superb sound quality with pleasing architectural appearance.

The **601-WMBB** offers smooth midrange and bass response through the use of our 6.5" bass-mid transducer and 8" optimally tuned passive radiator. Our 6.5" transducer provides exceptional voice reproduction making the **601-WMBB** a fine loudspeaker for video and dialogue applications. Our 1" pure titanium dome tweeter gives the **601-WMBB** outstanding clarity and coherence with wide frequency response and moderate power capacity. The backbox is designed to mount into a 2x4 wall cavity on 16" centers prior to the drywall installation. The drywall installer simply trims out the backbox opening as with any light fixture or outlet. After painting and finishing of the drywall, the **601-WMBB** baffle can be quickly reinstalled into the opening to complete the job. The **601-WMBB** is optionally available with its backbox fabricated from Duraflake fire rated particle board by ordering part number **601-WMBB-FR**.






Pre-Construction Wall/Ceiling Mount Loudspeaker



The *KSI Series IV 801-WMBB* is the wall mount companion to our popular *8081-CS*. It is designed for clean mounting in drywall and other flat substrates. It's a perfect choice for corporate, government, retail and any installation demanding superb sound quality with pleasing architectural appearance.

The **801-WMBB** offers smooth midrange performance with powerful bass response through the use of our 8" bass-mid transducer and 10" optimally tuned passive radiator. Our 8" transducer provides superb voice reproduction for greatly improved intelligibility not found in competitive loudspeakers. Coupling this to our 1" pure titanium dome tweeter yields a loudspeaker with outstanding clarity and coherence along with wide frequency response and moderate power capacity. The backbox is designed to mount into a 2x6 wall cavity on 16" centers prior to the drywall installation. The drywall installer simply trims out the backbox opening as with any light fixture or outlet. After painting and finishing the drywall, the **801-WMBB** baffle is reinstalled into the opening to complete the job. The **801-WMBB** is available with its backbox fabricated from Duraflake fire rated particle board by ordering part number **801-WMBB-FR**.



#### 811-WMBB-HP, 811-WMBB-HP-FR

The *KSI Series IV 811-WMBB-HP* is the wall mount companion to our *8081-CS-HP*. It is designed for clean mounting in drywall and other flat substrates. It's a perfect choice for corporate, government, retail and any installation demanding superb sound quality with pleasing architectural appearance.

The 811-WMBB-HP offers smooth midrange performance with powerful bass response through the use of our cast frame 8" bass mid transducer and 10" optimally tuned passive radiator. Our 8" transducer features a lightweight mica filled cone providing exceptional voice and music intelligibility. High frequencies are handled by our 25mm horn loaded dome tweeter, providing very smooth upper octave response for an "open" sound quality with wide dynamic range. We have improved our proprietary filter network using very high tolerance components which are inaudible at the crossover frequency. This provides outstanding clarity and coherence with very wide frequency response and high power capacity. This careful attention to detail has led to a loudspeaker with outstanding clarity and coherence along with very wide frequency response and high power capacity. The backbox is designed to mount into a 2x6 wall cavity on 16" centers prior to the drywall installation. The drywall installer simply trims out the backbox opening as with any light fixture or outlet. After painting and finishing the drywall, the 811-WMBB-HP baffle is reinstalled into the opening to complete the job. The 811-WMBB-HP is available with its backbox fabricated from Duraflake fire rated particle board by ordering part number 811-WMBB-HP-FR.








The *KSI Series IV 501-SH* is the smallest loudspeaker in our line of near field loudspeakers. The *501-SH* has been developed to meet the demands of today's digital technology, and its fully shielded transducers allow close placement to video monitors. It's the perfect choice for premium audio visual installations demanding superb sound quality in a compact stand alone cabinet.

The **501-SH** offers smooth midrange and bass response through the use of our 5.25" bass-mid transducer and 8" optimally tuned passive radiator. Our 5.25" transducer faithfully reproduces midrange frequencies, which are so critical for voice and dialogue applications. Coupling this to our 1" fabric dome tweeter gives the **501-SH** outstanding clarity, coherence and wide frequency response with moderate power capacity. Our CNC routing machinery enables us to fabricate the **501-SH** enclosure to the tightest tolerances. High strength to weight ratio and the absence of vibration in the enclosure means you hear only the highest quality audio, not rattles, buzzes or squeaks. All **KSI** transducers are fully sealed to the enclosure with silicone sealant for a complete air tight seal. **KSI** near field loudspeakers are optionally available finished in white lacquer and our wall mount bracket makes wall mounting quick and easy.

501-SH-CH



The *KSI Series IV 501-SH-CH* is a center channel loudspeaker designed to meet the demands of today's digital technology, The *501-SH-CH* utilizes fully shielded transducers, allowing close placement to magnetically sensitive video monitors. It's the perfect choice for premium audio visual installations demanding superb sound quality in a compact format cabinet.

The 501-SH-CH offers smooth midrange and bass response through the use of two 5.25" bass-mid transducers. Our 5.25" transducers faithfully reproduces midrange frequencies, which are so critical for voice and dialogue applications. Coupling this to our 1" fabric dome tweeter gives the 501-SH-CH outstanding clarity, coherence and wide frequency response. This is critical for center channel applications where voice reproduction is the primary concern. Our CNC routing machinery enables us to fabricate the 501-SH-CH enclosure to the tightest tolerances. High strength to weight ratio and the absence of vibration in the enclosure means you hear only the highest quality audio, not rattles, buzzes or squeaks. All KSI transducers are fully sealed to the enclosure with silicone sealant for a complete air tight seal. This attention to detail greatly improves the overall performance of the 501-SH-CH making it rival loudspeakers costing much more.





Series IV Near Field Loudspeaker



The *KSI Series IV 601* is a mid-sized loudspeaker in our line of near field loudspeakers. The *601* has been developed to meet the demands of today's digital technology. It's the perfect choice for corporate, government, retail, private residences and any installation demanding superb sound quality in a compact stand alone cabinet.

The **601** offers smooth midrange and bass response through the use of our 6.5" bass-mid transducer and 8" optimally tuned passive radiator. Our 6.5" transducer provides exceptional voice reproduction making the **601** an ideal loudspeaker for video, dialogue and music applications. Coupling this to our 1" pure titanium dome tweeter gives the **601** outstanding clarity, coherence and wide frequency response with moderate power capacity. Our CNC routing machinery enables us to fabricate the **601** enclosure to the tightest tolerances. High strength to weight ratio and the absence of vibration in the enclosure means you hear only the highest quality audio, not rattles, buzzes or squeaks. And all of our transducers are fully sealed to the enclosure with silicone sealant for a complete air tight seal. **KSI** near field loudspeakers are optionally available finished in white lacquer and our wall mount bracket makes wall mounting quick and easy.





410-383-2167 FAX 410-383-7573

The *KSI Series IV 801* is the companion to our popular *8081-CS* in our line of near field loudspeakers. The *801* has been developed to meet the demands of today's digital technology and is the perfect choice for corporate, government, retail, private residences and any installation demanding superb sound quality in a compact stand alone cabinet.

The **801** offers smooth midrange with powerful bass response through the use of our 8" bass-mid transducer and 10" optimally tuned passive radiator. Our 8" transducer provides superb voice and music reproduction for greatly improved intelligibility not found in competitive loudspeakers. Coupling this to our 1" pure titanium dome tweeter gives the **801** outstanding clarity, coherence and wide frequency response with moderate power capacity. Our CNC routing machinery enables us to fabricate the **801** enclosure to the tightest tolerances. High strength to weight ratio and the absence of vibration in the enclosure means you hear only the highest quality audio, not rattles, buzzes or squeaks. And all of our transducers are fully sealed to the enclosure with silicone sealant for a complete air tight seal. *KSI* near field loudspeakers are optionally available finished in white lacquer and our wall mount bracket makes wall mounting quick and easy.

< 20 >







The *KSI Series IV 811-HP* is a companion to our popular *8081-CS-HP* in our line of near field loudspeakers. The *811-HP* has been developed to meet the demands of today's digital technology and is the perfect choice for corporate, government, retail, private residences and any installation demanding superb sound quality in a compact stand alone cabinet.

The 811-HP offers smooth midrange performance with powerful bass response through the use of our cast frame 8" bass mid transducer and 10" optimally tuned passive radiator. Our 8" transducer features a lightweight mica filled cone providing exceptional voice and music intelligibility. High frequencies are handled by our 25mm horn loaded dome tweeter, providing very smooth upper octave response for an "open" sound quality with wide dynamic range. We have improved our proprietary filter network using very high tolerance components which are inaudible at the crossover frequency. This provides outstanding clarity and coherence with very wide frequency response and high power capacity. This careful attention to detail has led to a loudspeaker with outstanding clarity and coherence along with very wide frequency response and high power capacity. Our CNC routing machinery enables us to fabricate the 811-HP enclosure to the tightest tolerances. High strength to weight ratio and the absence of vibration in the enclosure means you hear only the highest quality audio, not rattles, buzzes or squeaks. And all of our transducers are fully sealed to the enclosure with silicone sealant for a complete air tight seal. This attention to detail greatly improves the overall performance of the 811-HP making it rival loudspeakers costing much more.













T70-8, T70-15, T70-30, T70-60, T70-100

#### 70 Volt extended low frequency transformers

ELT70-8, ELT70-15, ELT70-30, ELT70-60 All extended low frequency transformers are special order only.

#### Primary Taps in Watts

(2,4,8), (5,10,15), (7.5,15,30), (20,40,60), (25,50,100)



0-8

#### Frequency Response

T70 series/ 50-15,000 HZ +/-3db ELT70 series/ 30-15,000 HZ +/-1db

5 Insertion loss

All transformers/ .5db

#### Secondary Impedance

All transformers/ 4 & 8 ohms

KSI audio transformers are designed for use in 70 volt distributed sound systems. Heavy steel cores assure very low distortion and wide frequency response. These specifications are essential, since the transformer should never degrade the high performance found in any loudspeaker. Our transformers are of consistent and high quality, providing you with top audio performance for all of your distributed sound systems. And, they are American Made.


#### KSI 70 Volt Transformers Feature

- Premium audio performance
- Very wide frequency response
- > Very low insertion loss
- > Up to 100 watts
- > Optional ELT extended low frequency models

Notes







Wire this tap to the common on the power amp

Select one of these 3 taps and wire to the 70 volt output of your power amp

**Power Amplifier** 

Common connects to the black wire on the loudspeaker

8 ohm tap connects to the red wire on the loudspeaker

70 volt output **+** Positive Common -**Wiring Schematic** 70 volt distributed audio system Use a minimum of 14 gauge wire Primary Common Primary Common 70 volt transformer 70 volt transformer Wattage tap Wattage tag 8081-CS 081-C Primary Common Primary Common 70 volt transformer 70 volt transformer Wattage tar Wattage tap 8081-CS 3081-CS Primary Common Primary Common 70 volt transformer 70 volt transformer Wattage tap Wattage tap 081-CS 8081-CS Primary Common Primary Common 70 volt transformer 70 volt transformer Wattage tap Wattage ta 081-05 8081-CS Primary Common Primary Common 70 volt transformer 70 volt transformer Wattage tap 8081-CS

## How to select your power amplifier:

Example: (10) KSI 8081-CS loudspeakers with (10) KSI T-70-8 70 volt transformers.

Each loudspeaker will be tapped to receive a minimum of 8 watts at full power. Start by multiplying the number of loudspeakers by the wattage tap that you have selected.

This would be 10 loudspeakers X 8 watts per loudspeaker = 80 watts at 70 volts.

We recommend that you add 25% to this figure for added headroom in the system.

You would then purchase a power amplifier rated at 100 watts @ 70 volts.

### How to connect your KSI Loudspeakers to a distributed audio system:

Each KSI transformer has a primary input with one common tap and three wattage taps. These are located on the top of the transformer. The secondary output has one common tap, a tap for eight ohms and a tap for four ohms. These are located on the bottom of the transformer. Connect the KSI loudspeaker black (common) to the transformer (bottom) common terminal. The 8 ohm tap connects to the red on the loudspeaker. This will be pre-wired on the loudspeaker when the transformer is ordered with the speaker. The primaries of all transformers must be connected in parallel from one to the next. (All primary common taps connect together and all primary wattage taps connect together). Run these two wires directly to the power amplifier and connect to the 70 volt outputs on the power amp.



< 23 >



Anyone who has experienced KSI Presentation Furniture has a universal opinion - They look great! The reason is simple. All KSI Presentation Furniture is manufactured to such a high standard that you'll have to look long and hard to find anything comparable. Each piece starts by hand selecting only the finest premium grade veneers and solids. Hand selecting assures you that only the choicest specimens are utilized for the highly visible exteriors. The natural character of the wood grain is visually balanced with all design aspects, thereby creating KSI's distinctive expression of design. After careful selection, only skilled craftsmen will create each piece to your exact specifications. And with attention to detail in every step, it's no wonder that our finishes are so smooth and lustrous.

Combining the elements of rock solid construction, timeless designs that work, and the knowledge that comes with 30 years experience, we're sure that KSI will be the last stop you make for your presentation furniture needs.



< 24 >





## How to order & specify KSI Presentation Furniture for your next installation

- Phone or email KSI with your design requirements -- We will consult with you to formulate a specification and prepare a unique written price quote that includes an estimated production time.
- > When you are ready to order:

Send us a written purchase order via email or fax Reference the quote number on the purchase order, if applicable Include the written price quote, if applicable

- Please inform us of any time constraints for your installation at the time you place your order This will allow us to help you in meeting your deadlines.
- > We will send you an acknowledgment of order which will look like this:

Solution and Solut	nowledgment of Order	
DATE: TO:		PLEASE NOTE: KSI does not guarantee the fit of components into specified cutouts unless the item is provided. We will make cutouts based on your or the manufactures dimensional information, and guarantee only that the cut out will match the information
Thank you for your purchase order number received on . ORDER TIME LINE:		provided. All dimensions on drawings should be considered approximate as they may need to be adjusted during manufacture to accommodate your required equipment. If a predetermined dimension <b>must</b> be adhered to, this must be in writing and all engineering changes and alterations must be done in advance. Wood is a natural product and variations occur in veneer texture, grain and color. Finished pieces will vary in tone, sheen, grain, porosity, or character from samples and/or previous orders.
ACTION	DEADLINES	
Acknowledgment of Order completion by this date		Laminate colors, paint, lacquer chips, and stain will vary from batch to batch. No guarantee can be made of an exact match.
Wood sample needed at KSI by		TERMS of PAYMENT: METHOD OF SHIPMENT: freight prepaid and added to invoice
Items for cut out(s) received at KSI by		PLEASE NOTE: ANY CHANGES TO THIS ORDER AFTER SIGN OFF MAY INCUR ADDITIONAL CHARGES AND
Your order is estimated to ship on or before*		MAY CHANGE THE DATE OF SHIPMENT.
*Delays providing the required items above will change the proc estimated ship date will be provided.	duction schedule and a new	THIS ORDER CAN NOT BE CANCELED
Required to complete this Acknowledgment: Deposit = Wood and finish selection		KSI is manufacturing this order exclusively for you. Your signature is required below indicating that you accept the terms, specifications and conditions as stated in this acknowledgment of order. KSI will process your order as stated upon receipt of this signed acknowledgment of order.
Make and model of the following items:		This sign-off sheet supercedes and takes precedence over any previous discussions, specifications or purchase orders.
Items required for cutout to be sent to KSI:		
Contact person for questions regarding details of this order:		Signature Date
Name: E-mail:		Shipping dates are approximate. Please allow adequate lead time when placing your order. KSI will do everything possible to see that your order is shipped by the above estimated date of shipment.
Your order will ship as follows and requires your approval by init signature on page 2:	tialing this page and your	

- KSI will require timely completion and return of the acknowledgment of order within the deadlines provided. We will provide you with a shipping date that will be indicated on the acknowledgment of order.
- Once the acknowledgment of order has been completed and returned the average shipping times for: Essential Line Products is 3 to 4 weeks Premier Line Products is 5 to 6 weeks Custom Products are up 10 weeks

Providing Quality Solutions Through Experience





ESL-32 Essential Line Lectern

	ESL-32
Dimensions	32" w x 48" h x 32" d
	Flat charcoal matrix work surface Gooseneck reading lamp Locking keyboard/mouse drawer Locking side pull out drawer Rear locking doors Front locking access panel 11 space rack mount section CPU tower section Ventilation Fan Electrical inlet w/6 outlet power strip Cable management throughout Heavy duty swivel casters
Finish shown	A-1 grade plain sliced red oak with KSI clear natural finish
Options	Premier Line finishes, select à la carte options

ESL Lecterns come standard with our most popular features and are ideal for Educational, Government and Corporate Environments

The ESL-32 is available in any of our premier line finishes, laminates, and custom color matching. You can also specify the type of work surface you require, along with any cutouts for LCD monitors, touch panels interfaces, etc.



Removable front / access panel

<u>-SI -36</u> LCD monitor & **ESL-36** touch screen cutouts Gooseneck Lamp Dimensions 36" w x 48" h x 32" d Features Two step charcoal matrix work surface Two Step As Shown Gooseneck reading lamp work surface Locking keyboard/mouse drawer Locking side pull out drawer Rear locking pocket doors Locking Front locking access panel keyboard/ 11 space rack mount section mouse drawer CPU tower section Ventilation Fan Electrical inlet w/6 outlet power strip Cable management throughout Heavy duty swivel casters CPU 11 space Locking side pull out drawer space rack mount Finish shown A-1 grade plain sliced sapele with KSI medium mahogany finish Options Premier Line finishes, select à la carte options

ESL Lecterns come standard with our most popular features and are ideal for Educational, Government and Corporate Environments

The ESL-36 is available in any of our premier line finishes, laminates, and custom color matching. You can also specify the type of work surface you require, along with any cutouts for LCD monitors, touch panels interfaces, etc.

touch screen cutouts are customer selected options

LCD monitor &

Rear locking pocket doors

Presenter's elevation

Electronic devices are not included and are shown for illustrative purposes only. These models may be modified to suit your personal requirements

Ventilation fan

Electrical

Removable front

inlet

access panel



Front elevation

Front elevation

www.ksipro.com Email ksi@ksipro.com 410-383-2167 FAX 410-383-7573



	ESL-40
Essenti	al Line Lectern

	ESL-40
Dimensions	40" w x 48" h x 32" d
Features As Shown	Split charcoal matrix work surface Gooseneck reading lamp Locking keyboard/mouse drawer Locking side pull out drawer Rear locking pocket doors Front locking access panel 11 space rack mount section CPU tower section Ventilation Fan Electrical inlet w/6 outlet power strip Cable management throughout Heavy duty swivel casters
Finish shown	A-1 grade plain sliced maple with KSI clear natural finish
Options	Premier Line finishes, select à la carte options

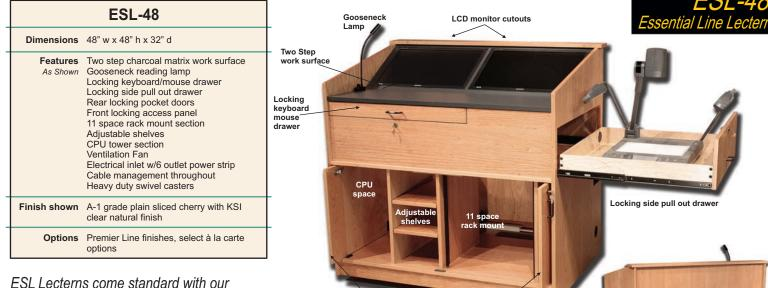
ESL Lecterns come standard with our most popular features and are ideal for Educational, Government and Corporate Environments

The ESL-40 is available in any of our premier line finishes, laminates, and custom color matching. You can also specify the type of work surface you require, along with any cutouts for LCD monitors, touch panels interfaces, etc.



access panel

are customer selected options



#### ESL Lecterns come standard with our most popular features and are ideal for Educational, Government and Corporate Environments

FAX 410-383-7573

www.ksipro.com

410-383-2167

Email ksi@ksipro.com

The ESL-48 is available in any of our premier line finishes, laminates, and custom color matching. You can also specify the type of work surface you require, along with any cutouts for LCD monitors, touch panels interfaces, etc. The ESL-48 can also be ordered with two (2) 11 space racks in lieu of the CPU and adjustable shelves.

options < 27 >

Rear locking pocket doors

LCD monitor &

touch screen cutouts

are customer selected

Presenter's elevation

access panel Electronic devices are not included and are shown for illustrative purposes only. These models may be modified to suit your personal requirements

Ventilation

fan

Electrical

inlet

Removable front



Front elevation

Front elevation



ESL-CR22 Essential Line Credenza

> 14 space rack mount

	ESL-CR22
Dimensions	23.25" w x 31.5" h x 22" d
Features As Shown	Single 14 space front rack mount Single 14 space rear rack mount Locking front door w/smoked plexiglass Locking rear door Rear ventilation fan Lower intake ventilation grille Cable management throughout 4 Heavy duty swivel casters Same height as our CR-44, CR-66 and CR-88
Finish shown	A-1 grade plain sliced walnut with KSI medium walnut finish
Options	Premier Line finishes, select à la carte options, extra deep to 32".

ESL Credenzas are perfect for Educational, Government and Corporate Environments. You can choose any premier line finish or laminate. The ESL-CR22 is also available in a 32" XD model to house extra depth equipment.





Ventilation intake grill

Rear elevation


	ESL-CR44
Dimensions	44" w x 31.5" h x 22" d
	Two 14 space front rack mounts Two 14 space rear rack mounts Locking front doors Locking rear doors Rear ventilation fans Lower intake ventilation grilles Cable management throughout Two 6 outlet electrical strips 6 Heavy duty swivel casters
Finish shown	A-1 grade plain sliced red oak with KSI medium oak finish
Options	Premier Line finishes, select à la carte options, extra depth to 32".

ESL Credenzas are perfect for Educational, Government and Corporate Environments. You can choose any premier line finish or laminate. The ESL-CR44 is also available in a 32" XD model to house extra depth equipment.











These models may be modified to suit your personal requirements





	ESL	-CR66
Esse	ential Line	e Credenza


	ESL-CR66
Dimensions	66" w x 31.5" h x 22" d
Features As Shown	Three 14 space front rack mounts Three 14 space rear rack mounts Locking front doors Locking rear doors Rear ventilation fans Lower intake ventilation grilles Cable management throughout Three 6 outlet electrical strips 8 Heavy duty swivel casters
Finish shown	A-1 grade plain sliced cherry with KSI dark cherry finish
Options	Premier Line finishes, select à la carte options, extra depth to 32".





ESL Credenzas are perfect for Educational, Government and Corporate Environments. You can choose any premier line finish or laminate. The ESL-CR66 is also available in a 32" XD model to house extra depth equipment.

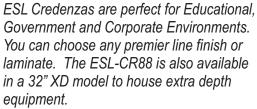
Cable slot each bay Rear elevation



		ESL-CR88
	Dimensions	88" w x 31.5" h x 22" d
		Four 14 space front rack mounts Four 14 space rear rack mounts Locking front doors Locking rear doors Rear ventilation fans Lower intake ventilation grilles Cable management throughout Four 6 outlet electrical strips 10 Heavy duty swivel casters
	Finish shown	A-1 grade ribbon striped sapele with KSI dark mahogany finish
-	Options	Premier Line finishes, Select à la carte options, extra depth to 32".



Front Elevation



www.ksipro.com

Email ksi@ksipro.com

410-383-2167 FAX 410-383-7573

< 29 >

Cable slot each bay

Ventilation fan each bay

5

These models may be modified to suit your personal requirements

Four 14 space rack mount bays

Rear elevation



Ventilation intake grill each bay



-CR88



<i>E</i> .	SL-PD48
Essential Line Pre	esentation Desk

	ESL-PD48
Dimensions	48" w x 31" h x 30" d
Features As Shown	Flat charcoal matrix work surface Pull out keyboard shelf 14 Space rack mount Locking door on presenter's side Front locking access door Ventilation Fan Cable management throughout 6 outlet electrical strip Heavy duty swivel casters
Finish shown	A-1 grade plain sliced cherry with KSI dark cherry finish
Options	Premier Line finishes, select à la carte options





KSI ESL Presentation Desks are the ideal choice for any classroom environment. You can choose any premier line finish or laminate. All desks may be ordered with optional swivel casters.



Presenter's elevation

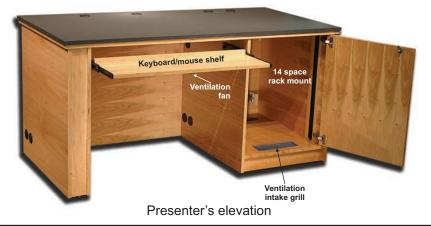
	ESL-PD60
Dimensions	60" w x 31" h x 30" d
	Flat charcoal matrix work surface Pull out keyboard/mouse shelf 14 Space rack mount Locking door on presenter's side Front locking access door Ventilation Fan Cable management throughout 6 outlet electrical strip
Finish shown	A-1 grade plain sliced cherry with KSI clear natural finish
Options	Premier Line finishes, select à la carte options







KSI ESL Presentation Desks are the ideal choice for any classroom environment. You can choose any premier line finish or laminate. All desks may be ordered with optional swivel casters.





These models may be modified to suit your personal requirements





ESL-PD60-4
Essential Line Presentation Desk

	ESL-PD60-4
Dimensions	60" w x 40" h x 30" d
Features As Shown	Three step charcoal matrix work surface Pull out keyboard/mouse shelf 14 Space rack mount Locking door on presenter's side Front locking access door Ventilation Fan Cable management throughout 6 outlet electrical strip
Finish shown	A-1 grade plain sliced maple with KSI clear natural finish
Options	Premier Line finishes, select à la carte options





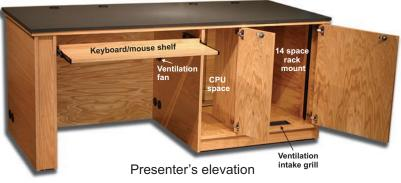
19

KSI ESL Presentation Desks are the ideal choice for any classroom environment. You can choose any premier line finish or laminate. All desks may be ordered with optional swivel casters.

Presenter's Elevation



KSI ESL Presentation Desks are the ideal choice for any classroom environment. You can choose any premier line finish or laminate. All desks may be ordered with optional swivel casters.









	ESL-PR405
Essential .	Line Presenter's Cart

	ESL-PR405
Dimensions	32" w x 23.5" d x 41" h
Features As Shown	
Finish shown	A-1 grade plain sliced red oak with KSI clear natural finish
Options	Premier Line finishes, select à la carte options



Presenter's Elevation

ESL Presenter's Carts are ideal for mobile presentations where a compact, easy to move system is required. You can choose any premier line finish or laminate.



Front removable access panel





Presenter's Elevation

ESL-PR405B


	ESL-PR405B
Dimensions	32" w x 23.5" d x 41" h
	6" upper storage section Rear locking hinged doors Front locking access panel 16 space rack mount CPU tower space Cable management 6 outlet electrical strip Heavy duty recessed swivel casters
Finish shown	A-1 grade plain sliced red oak with KSI clear natural finish
Options	Premier Line finishes, select à la carte options



Presenter's Elevation

ESL Presenter's Carts are ideal for mobile presentations where a compact, easy to move system is required. You can choose any premier line finish or laminate.





Presenter's Elevation

www.ksipro.com Email ksi@ksipro.com 410-383-2167 FAX 410-383-7573

< 32 >

These models may be modified to suit your personal requirements





	ESL-PR405C
Dimensions	32" w x 23.5" d x 41" h, 72" w with shelves
	Black matrix work surface Fixed height keyboard mouse drawer Dual flip up/down side shelves Rear locking hinged doors Front locking access panel 17 space rack mount CPU space Cable management 6 outlet electrical strip Electrical inlet Heavy duty recessed swivel casters
Finish shown	A-1 grade plain sliced cherry with KSI burnt cherry finish
Options	Premier Line finishes, select à la carte options



ESL Presenter's Carts are ideal for mobile presentations where a compact, easy to move system is required. You can choose any premier line finish or laminate.



Presenter's elevation Flip up/down shelves





Presenter's elevation



E	ESL Equipment Racks	
Dimension	<b>us</b> 23" w x [No. of rack spaces X 1.75]+7" h x 22"d	
Feature As Sho		
Finis	h Any KSI Premier line finsh	
Option	ns Ventilation Fans, Select à la carte options	

ESL Equipment Racks are designed for housing small or large amounts of electronic equipment. Sizes from 6 to 40 spaces are offered. We recommend all heavy equipment be placed at the bottom of the rack for stability. You can choose any premier line finish or laminate.



< 33 >





ESL-R12 Rear Elevation Shown in plain sliced red oak



ESI -R18 Rear Elevation Shown in plain sliced cherry with KSI burnt cherry finish

These models may be modified to suit your personal requirements

ESL-R18 Front Elevation with inset smoked plexiglass door

Shown in plain sliced cherry with KSI burnt cherry finish





## The Statesman Lectern

Premier Line Lectern

L-100 Series Statesman Lectern		
	L-100-25 25" w x 48" h x 23" d L-100-32 32" w x 48" h x 23" d L-100-32/32 32" w x 48" h x 23" d L-100-40/32 40" w x 48" h x 32" d L-100-40/32 40" w x 48" h x 32" d L-100-48/32 48" w x 48" h x 32" d L-100-60 60" w x 48" h x 32" d L-100-60/32 60" w x 48" h x 32" d	
Standard Features	Flat or single sloped work surface Gooseneck reading lamp Electrical inlet w/ 6 outlet strip Black recessed base or swivel casters	
Finish shown	A-1 grade plain sliced mahogany with KSI dark mahogany finish	
Options	Premier Line finishes, à la carte option	s

The Statesman Lectern is available in any of our premier line finishes, laminates, and custom color matching. The above sizes are our standard sizes. We can change any dimension to suite your personal requirements. You can select the type of work surface, cutouts for LCD monitors, touch panels, interfaces, rack mounts, drawers, or any of our other premier line options.

Stand behind the Statesman Lectern, and the room is yours. Clean lines with premium veneers and solid woods will er

nhance the decor in any room.		
L-200 Se	ries Cong	ressional Lectern
	L-200-25 L-200-32 L-200-32/32 L-200-40 L-200-40/32 L-200-48 L-200-48/32 L-200-60 L-200-60/32	32" w x 48" h x 32" d 40" w x 48" h x 23" d 40" w x 48" h x 32" d 48" w x 48" h x 32" d 48" w x 48" h x 23" d 60" w x 48" h x 23" d
Standard Features	J J	
Finish shown	A-1 grade pla dark walnut fi	in sliced walnut with KSI nish
Options	Premier Line	finishes, à la carte options

The Congressional Lectern is available in any of our premier line finishes, laminates, and custom color matching. The above sizes are our standard sizes. We can change any dimension to suite your personal requirements. You can select the type of work surface, cutouts for LCD monitors, touch panels, interfaces, rack mounts, drawers, or any of our other premier line options.

www.ksipro.com

The Congressional Lectern, a bold statement of style and design. Smooth contours with solid woods and veneers are sure to blend harmoniously with a wide range of environments.





Front Elevation



Presenter's Elevation



Front Elevation

< 34 >





Presenter's Elevation

Electronic devices are not included and are shown for illustrative purposes only. These models may be modified to suit your personal requirements





The Executive I	Lectern
Dromior	ling Lactorn

L-400 S	eries Executive Lectern	
Standard Dimensions	L-400-25 25" w x 48" h x 23" d L-400-32 32" w x 48" h x 23" d L-400-32/32 32" w x 48" h x 32" d L-400-40 40" w x 48" h x 32" d L-400-40/32 40" w x 48" h x 32" d L-400-48/32 48" w x 48" h x 23" d L-400-60 60" w x 48" h x 32" d L-400-60/32 60" w x 48" h x 32" d	
Standard Features		
Finish shown	A-1 grade plain sliced cherry with KSI dark cherry finish	
Options	Premier Line finishes, à la carte options	

The Executive Lectern is available in any of our premier line finishes, laminates, and custom color matching. The above sizes are our standard sizes. We can change any dimension to suite your personal requirements. You can select the type of work surface, cutouts for LCD monitors, touch panels, interfaces, rack mounts, drawers, or any of our other premier line options.

The Executive Lectern, a traditional design for the corporate environment of today and the future. Fluted and angled front corners with solid woods and veneers create a statement of distinction and grandeur.



Front Elevation



Presenter's Elevation

The Delegate Lectern

L-500 Series Delegate Lectern			
	L-500-40 L-500-40/32 L-500-48 L-500-48/32 L-500-60	25" w x 48" h x 23" d 32" w x 48" h x 23" d 32" w x 48" h x 23" d 40" w x 48" h x 23" d 40" w x 48" h x 23" d 48" w x 48" h x 32" d 48" w x 48" h x 23" d 60" w x 48" h x 32" d	
Standard Features			
Finish shown	A-1 grade plain sliced walnut with KSI dark walnut finish		
Options	Premier Line finishes, à la carte options		

The Delegate Lectern is available in any of our premier line finishes, laminates, and custom color matching. The above sizes are our standard sizes. We can change any dimension to suite your personal requirements. You can select the type of work surface, cutouts for LCD monitors, touch panels, interfaces, rack mounts, drawers, or any of our other premier line options.

The Delegate Lectern, a sleek design for intense negotiations and presentations. Solid woods and veneers are brought to life with KSI's superior cabinetmaking skills.



Front Elevation



#### Presenter's Elevation







|--|

Premier Line Lecterns

L-600 Series Pedestal Lecterns			
Standard Dimensions	L-600-25 25" w x 46" h x 23" d L-600-32 32" w x 46" h x 23" d		
Standard Features	Black matrix laminate work surface Flat or sloped work surface Halogen reading lamp Cable management Electrical inlet w/6 outlet strip		
	L-600-25 Burnt cherry L-600-32 Honey steamed beech L-600-25 w/door Clear natural maple		
Options	Premier line finishes, Select à la carte options		



## KSI Pedestal Lecterns are architecturally simple, clean and functional.

They are available in any of our premier line finishes, laminates, and custom color matching. The above sizes are our standard sizes. We can change any dimension to suite your personal requirements. You can select work surface cutouts for touch panels and interfaces. Premier line options are limited due to the small footprint of this design.

Table Top Lecterns			
Standard Dimensions	LT-100-25 LT-200-25 LT-400-25 LT-500-25	25" w x 15.5" h x 23" d 25" w x 15.5" h x 23" d	
	Flat or single sloped work surface Gooseneck reading lamp Electrical inlet w/ 6 outlet strip		
Finish shown		hite maple hite maple w/cherry toner	
Options	Premier Line finishes, Select à la carte options		

# KSI Table Top Lecterns are great for portable applications in schools, corporations and government.

All models are available in our Statesman, Congressional, Executive, and Delegate styles, in any of our premier line finishes, laminates, and custom color matching. The above sizes are our standard sizes, and may be modified to suite your personal requirements. You can also select limited premier line options.









ADA Style Lecterns

KSI ADA style lecterns are a great choice when ADA requirements are needed. Twelve inches of travel with electric height adjustment make it easy for any person to get *"JUST THE RIGHT HEIGHT"*. The cantilevered top section of the Ambassador or the u-shape of the Statesman, Congressional, Executive and Delegate allows anyone in a wheelchair to pull right up to the generous work surface.



Statesman ADA style 48"w x 30"d x 36" to 48" h Electrically height adjustable Single slope charcoal matrix ws Heavy duty locking casters KSI ribbon striped sapele w/dark mahogany finish





Congressional ADA style 48"w x 30"d x 36" to 48" h Electrically height adjustable Single slope charcoal matrix ws Heavy duty locking casters KSI cherry with clear natural finish



#### Ambassador ADA style

41.5"w x 30"d x 36" to 48" h Electrically height adjustable Single slope charcoal matrix ws Aluminum plate w/black powder coat KSI cherry with burnt cherry finish



Delegate ADA style 48"w x 30"d x 36" to 48" h Electrically height adjustable Single slope charcoal matrix ws Side flip up shelf, heavy duty locking casters KSI maple with clear natural finish

KSI ADA Style Lecterns are available in any of our premier line finishes, laminates, and custom color matching. Premier line options are limited due to wheelchair access. Please contact us for assistance in designing your next project.

Electronic devices are not included and are shown for illustrative purposes only. These models may be modified to suit your personal requirements



www.ksipro.com Email ksi@ksipro.com 410-383-2167 FAX 410-383-7573





### Wood Finish Samples





Dark Walnut

All KSI wood finishes are formulated and mixed exclusively by us to enhance the natural beauty of each individual wood specie. Wood samples are prepared on carefully selected A-1 veneers and photographed using the latest digital photo processing technology. Since wood is a natural product, variations will naturally occur in veneer, texture, grain and color of each piece of wood. Finished pieces will vary in tone, sheen, grain, porosity, or character from the sample images shown on this page. Your color monitor and/or printer may also affect the color balance of these images. Due to these variations, no guarantee can be made of an exact match.

For a better representation of the color and wood you have chosen, KSI will supply you with physical wood samples upon request.

We also offer the option of custom coloring matching of all wood species to your existing environment. KSI requires a physical wood sample for this option.





### Laminate Finish Samples











Finished in Formica Brushed Aluminum

KSI Presentation Furniture may be ordered finished in high pressure laminates. Hundreds of choices are available including those from the manufactures shown here.

You can select solid color, patterns or real metals either singularly or in combination. We are here to assist you in making your selection and will assure compatibility of materials and provide a price and delivery quote.



KSI Congressional Lectern

Finished in Formica Almond Fusion and Black laminate





KSI Congressional Lectern

Finished in Wilsonart Bronze and Formica Horizontal Ribbed Aluminum

KSI ESL-32 Lectern

Finished in Formica Chili Fiber and Wilsonart Graphite Nebula

< 39 >









KSI offers a full selection of options allowing you to customize your *Premier Line Presentation Furniture* exactly the way you want. We are here to assist you in configuring your furniture, making your job as easy as possible.

### Choose your options from

- Work surfaces
- LCD and touch screen mounting
- Electrical management
- > Keyboard/mouse drawers and shelves
- Drawers for visual presenters
- Storage for CPU's and other devices
- Doors and access panels for maintenance
- Rack mounting
- > Security panels
- > Electrical height adjustment
- > Caster options for mobile applications
- Please call us for your special and custom requirements





Single sloped work surface





< 40 >





## Premier Line Options




www.ksipro.com Email ksi@ksipro.com 410-383-2167 FAX 410-383-7573

< 41 >



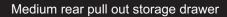























Proudly made in the USA from domestic & imported components

www.ksipro.com Email ksi@ksipro.com 410-383-2167 FAX 410-383-7573





# Premier Line Options









Removable bottom panel with cable notch for floor access



Removable locking side access panel

















Fixed rack mount in lower section - 11 spaces standard



CPU pull out shelf - standard size 9.5"w x 18"h



Large rear pull out storage drawer



Articulating arm for an LCD monitor



< 44 >







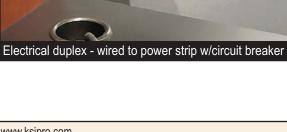












www.ksipro.com Email ksi@ksipro.com 410-383-2167 FAX 410-383-7573







Electric Height Adjustment Premier Line Lecterns

KSI offers electric height adjustment on almost any model. Our mechanism is sturdy and strong, and the precise fit between the internal structure and the outside shell assure smooth operation. This option will consume space in the furniture so additional space for equipment may be limited. Please call us so we may accommodate your height adjustment requirements.



L-300-40 Ambassador Lectern

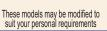


L-100-32/32-EL Statesman Lectern 12



L-100-32/32-EL Statesman Lectern

< 46 >







# Corporate, Government and Education Identity

SI offers you the option of having your logo identity added to any lectern or other piece of furniture. We offer CNC engraving, digital printing directly onto the surface, raised plastic and metal, or any other material you desire. All you need to do is supply us with a clean EPS, DWG or DXF file. We will faithfully reproduce your identity on the piece of your choosing.



**BNSF** Railway CNC machined from solid brass



**Defense Intelligence** Digitally printed on maple



**USA** Today CNC machined black corian



Pilgrim's Pride CNC machined w/lacquer fill





NIH CNC machined w/black lacquer fill



**Booz Allen Hamilton** Raised black sintra



Digitally printed honey maple



Santa Monica College CNC cut w/black lacquer fill



Hayfield College Digitally printed inlay plexiglass



Fed Ex CNC cut w/polane fill



Marine Corps Digitally printed aluminum



These models may be modified to suit your personal requirements







Aluminum 1 Premier Line Lectern

Aluminum 1			
Atuminum 1         Dimensions       25" w x 48" h x 23.5" d         Features       Single slope charcoal matrix work surface         As Shown       Pull out keyboard shelf         Gooseneck reading light       14 space rack mount         Full front removable access panel       Ventilation fan         Removable bottom access panel       Cable management         Electrical inlet w/6 outlet strip       Standard base w/tilt back casters         Finish shown       Genuine brushed aluminum exterior, black matrix interior         Options       Premier Line finishes, à la carte options	Full removable front access	Keyboard/mouse shelf Storage space	
Front elevation corner detail		14 space rack mount     Ventifan       Ventifan       Presenter's elevation	ilation Front Elevation
Aluminum 3	. (		Aluminum 3 Premier Line Lectern
Dimensions       40" w x 36" h x 30" d to 40" w x 44" h x 30" d         Features       Single sloped black matrix work surface Gooseneck reading lamp Electrically height adjustable Cantilever top section Storage space below work surface Electrical inlet Cable management throughout 3/8" aircraft aluminum bottom plate			(
Finish shown         Genuine Brushed Aluminum			
Options Premier Line finishes, select à la carte options		5	
Presenter's elevation	Front eleva ➤ This model fea Electrical Height Ad	tures djustment	Front elevation with up o 8" of height adjustment
www.ksipro.com Email ksi@ksipro.com 410-383-2167 FAX 410-383-7573	< 48 ×	are show	ic devices are not included and wn for illustrative purposes only. e models may be modified to your personal requirements



	Bir	ds	ey	<i>'e</i>
Premie	er Lii	ne L	ect	ern

Birdseye		
Dimensions	32" w x 48" h x 23.5" d	
	Charcoal matrix work surface Gooseneck reading lamp Pull out keyboard/mouse shelf Rear locking door, presenter's side Adjustable shelves CPU tower space Cable management throughout Electrical inlet 6 outlet electrical strip Recessed black base	
Finish shown	A-1 grade plain sliced maple & heavy birdseye maple w/KSI clear natural finish	
Options	Premier Line finishes, à la carte options	

This lectern comes alive with birdseye and plain sliced maple veneers. A deep reveal accents the two differing woods. Solid maple nosing on the top provides a smooth look and feel.







**Congressional 3** Dimensions 32" w x 48" h x 32" d Features Single sloped black matrix work surface As Shown Gooseneck reading lamp Fixed middle storage shelf Lower open storage section Removable bottom access panel Cable management throughout 6 outlet electrical strip Heavy duty swivel casters Finish shown Dark gray laminate, horizontal ribbed aluminum front panel **Options** Premier Line finishes, à la carte options



Front elevation detail showing horizontal ribbed aluminum



Presenter's elevation





Front elevation







Congressional Premier Line L

C	Congressional 7		
Dimensions	32" w x 48" h x 32" d		
	Two step black matrix work surface Gooseneck reading lamp LCD and touch screen cutouts Keyboard/mouse drawer Adjustable shelf CPU tower space Ventilation Fan Removable bottom access panel Electrical inlet Cable management throughout 6 outlet electrical strip Recessed base		
Finish shown	A-1 grade plain sliced maple with KSI custom color finish		
Options	Premier Line finishes, à la carte options		

KSI's expertise allows us to meet the demands and requirements for the most discerning clients. Our precision machining allows us to add a client identity logo which further personalizes the Congressional Lectern for their private space.



Front elevation shown with optional client logo identity



Congressional 14		Congressional 14 Premier Line Lectern
<b>Dimensions</b> 32" w x 48" h x 32" d		
Features       Two step charcoal matrix work surface         As Shown       Gooseneck reading lamp         LCD monitor mount       Pull out keyboard shelf         Locking side pull out drawer       Rear locking pocket doors         Adjustable shelves       Removable bottom access panel         Cable management throughout       6 outlet electrical strip         Heavy duty swivel casters	Keyboard/mouse shelf	THE A
Finish shown A-1 grade rift sawn cherry with KSI clear natural finish		
Options       Premier Line finishes, à la carte options	Adjustable shelves Pocket doors Presenter's elevation	Side pull out drawer
Presenter's elevation Fron	televation	
www.ksipro.com Email ksi@ksipro.com 410-383-2167 FAX 410-383-7573	< 50 >	Electronic devices are not included and are shown for illustrative purposes only. These models may be modified to suit your personal requirements



Congressional 4

Premier Line Lectern





Delegate 5 Premier Line Lectern

Delegate 5		
<b>Dimensions</b> 56" w x 46" h x 30" d		
Features       Flat black matrix work surface, left         As Shown       Single sloped work surface, right         Gooseneck reading lamp       Pull out keyboard/mouse shelf         Locking pull out side drawer       Rear locking smoked plexiglass doors         Front locking access panels       8 space rack mount section, right         18 space rack mount section, left       Electrical inlet w/6 outlet electrical strip         Cable management throughout       Recessed base	Side pull out drawer for a visual presenter	*
Finish shown A-1 grade plain sliced red oak with KSI clear natural finish	and the second second second second second	Front elevation
<b>Options</b> Premier Line finishes, à la carte options		
Great for educational and instructional environments	18 space rack mount 8 space rack mount 8 space rack mount Inset smoked plexiglass hinged doors	Presenter's elevation
Delegate 10		Delegate 10 Premier Line Lectern
Deregate 10           Dimensions         40" w x 48" h x 32" d		Premier Line Lectern
Features         Two step black matrix work surface           As Shown         Reversed top grain above reveal           LCD monitor well         Gooseneck reading lamp           Locking keyboard/mouse drawer         Dual rear storage drawers           Rear locking pocket doors         Front locking access panel           11 space rack mount         CPU tower space           Ventilation Fan         Electrical inlet w/6 outlet electrical strip           Cable management throughout         Black recessed base		
Finish shown A-1 grade plain sliced red oak with KSI clear natural finish		
Options Premier Line finishes, à la carte options	Front elevation	ii ii
Small storage drawer & flip down panel for a dvd	Large pull out storage drawer CPU pullout shelf rack mount Recessed pocket doors	Ventilation fan
www.ksipro.com Email ksi@ksipro.com 410-383-2167 FAX 410-383-7573	< 52 >	Electronic devices are not included and are shown for illustrative purposes only. These models may be modified to suit your personal requirements




Dele	gate11
Premier L	ine Lectern

Delegate 11		
Dimensions	40" w x 48" h x 32" d	
	Single sloped black matrix work surface Gooseneck reading lamp Two locking keyboard drawers Locking pull out side drawer Rear locking pocket doors Front locking access panel 11 space rack mount CPU tower space Electrical inlet Cable management throughout 6 outlet electrical strip Heavy duty swivel casters	
Finish shown	A-1 grade plain sliced cherry with KSI clear natural finish	
Options	Premier Line finishes, à la carte options	

The National Institutes of Health have depended on KSI for many of their premium presentation furniture needs.



Presenter's elevation





Delegate 16 Premier Line Lectern

	Delegate 16		
Dimensions	40" w x 48" h x 32" d		
	Inset panels w/black reveals Flat-charcoal matrix work surface LCD monitor well Touch panel turret Gooseneck reading light Pull out keyboard/mouse shelf Locking side pull out drawer Rear locking pocket doors 10 space slide-in rack area CPU/storage space Cable management 6 outlet electrical strip Heavy duty recessed swivel casters		
Finish shown	A-1 grade plain sliced cherry with KSI clear natural finish		
Options	Premier Line finishes, à la carte options		

Inset panels with fine reveals blend perfectly with both traditional and contemporary environments alike. The perpendicular top grain with solid molding complete the design.





Delegate 18		
Dimensions	36" w x 48" h x 42" d	
	Two step charcoal matrix work surface LCD and touch screen cutouts Top cantilever at 10" Keyboard/ mouse drawer Side pull out drawer 11 space rack mount in lower section CPU space Rear locking pocket doors Removable front access panel Ventilation fan Electrical inlet w/6 outlet power strip Heavy duty locking swivel casters	
Finish shown	A-1 grade plain sliced red oak with KSI clear natural finish	
Options	Premier Line finishes, select à la carte options	

Our Delegate lectern is shown in a modified format to suit specific user requirements. A cantilevered top section allows the use of a tall chair to rest your feet.







Delegate 20		
Dimensions	40" w x 48" h x 32" d	
Features As Shown	Two step charcoal matrix work surface LCD and touch screen cutouts Gooseneck reading lamp Detail moulding and trim Keyboard/mouse drawer Locking pull out side drawer Rear locking pocket doors Front locking access panel 11 space rack mount CPU tower space Cable management throughout 6 outlet electrical strip Heavy duty swivel casters	
Finish shown	A-1 grade ribbon sliced sapele with KSI dark mahogany finish	
Options	Premier Line finishes, à la carte options	



#### Two step work surface, keyboard/mouse drawer and side pull out drawer

Detail molding, ribbon sliced sapele and a rich dark mahogany finish makes this delegate lectern perfect for any high end corporate and government environment.





Delegate 21		Delegate 21 Premier Line Lectern
<b>Dimensions</b> 40" w x 48" h x 32" d		
Features       Three step charcoal matrix work surface         As Shown       Gooseneck reading lamp         LCD, touch screen and interface cutouts       Locking keyboard/mouse drawer         Locking pull out side drawer       Rear locking pocket doors         Front locking access panel       11 space rack mount         Pull out CPU shelf       Ventilation Fan         Electrical inlet       Cable management throughout         6 outlet electrical strip       Recessed base	Keyboard/mouse drawer CPU pull out shelf rack mount	Side pull out drawer
Finish shown A-1 grade plain sliced red oak with KSI clear natural finish	Presenter's elevation	
<b>Options</b> Premier Line finishes, à la carte options		*
Three step work surface w/LCD & interface cutouts	Top perpendicular grain with a black reveal gives this lectern a contemporary appearance. Delegate 21 is a great choice for educational and instructional installations.	Front elevation
www.ksipro.com Email ksi@ksipro.com 410-383-2167 FAX 410-383-7573	< 55 >	Electronic devices are not included and are shown for illustrative purposes only. These models may be modified to suit your personal requirements





	Rear locking doors Front locking access panel Pull out storage shelf		
	Adjustable shelf Ventilation Fan	Ventilation fan Front elevation	1
	Electrical inlet Cable management throughout 6 outlet electrical strip Heavy duty swivel casters	I Tont elevation	11
Finish shown	A-1 grade plain sliced red oak with KSI clear natural finish	LCD monitor well	
Options	Premier Line finishes, à la carte options	Keyboard/mouse shelf	
			Presenter's elevation
		Adjustable shelf Pull out shelf	- Charles
1			
SHAF.			
Side pu	Ill out drawer for a visual presenter	Presenter's elevation	
			Delegate 23 Premier Line Lectern
	Delegate 23		Premier Line Lectern
-	40" w x 48" h x 32" d Flat charcoal matrix work surface		
	Undermount reading light Touch screen cutout	*	
	Locking keyboard/mouse drawer Side pull out shelf Open storage section	Storage 14 space shelf rack mount	
	Rear locking pocket doors Front locking access panel	Сен	
	14 space rack mount section CPU tower section	space	
	Ventilation Fan Electrical inlet w/6 outlet power strip Cable management throughout		
	Heavy duty swivel casters		
Finish shown	A-1 grade plain sliced cherry with KSI burnt cherry finish		
Options	Premier Line finishes, à la carte options	Pocket doors	
		Presenter's elevation	
	17		
			Erent alsustian
	ut side shelf & keyboard/mouse drawer		Front elevation

Email ksi@ksipro.com 410-383-2167 FAX 410-383-7573 < 56 >

are shown for illustrative purposes only. These models may be modified to suit your personal requirements





Delegate 24 Premier Line Lectern

Delegate 24		1
<b>Dimensions</b> 42" w x 48" h x 32" d		
FeaturesRecessed panel with detail moulding Flat charcoal matrix work surface Gooseneck reading light Cable Cubby cutout Keyboard/mouse shelf Side pull out drawer Upper 5 space rack section Rear locking pocket door, right Front removable front access panel Lower 11 space rack mount section CPU tower section Removable bottom access panels Ventilation Fans Electrical inlet w/6 outlet power strip Cable management throughout Heavy duty swivel casters	Presenter's elevation	
Finish shown AA-A grade rift sawn white oak with KSI clear natural finish		
<b>Options</b> Premier Line finishes, à la carte options	Keyboard/mouse shelf 5 space rack mount	Front elevation
	thinged	t The front is fully removable and locking
01.1		Statesman 35
Statesman 35           Dimensions         32" w x 42" h x 23" d to 32" w x 50" h x 23" d		Premier Line Lectern
Features         Single slope charcoal matrix work surface           As Shown         Recessed panel construction           Detail molding         Side pull out shelf           Rear storage section         Electric height adjustment           Electrical inlet w/6 outlet electrical strip         Cable management throughout           Heavy duty swivel casters         Heavy duty swivel casters	Storage space	Il out shelf
Finish shown AA-A grade rift sawn white oak with KSI clear natural finish		
<b>Options</b> Premier Line finishes, à la carte options		
	Presenter's elevation	
Closeup of corner detail	This model features Electrical Height Adjustment	Front elevation
www.ksipro.com Email ksi@ksipro.com 410-383-2167 FAX 410-383-7573	< 57 >	Electronic devices are not included and are shown for illustrative purposes only. These models may be modified to suit your personal requirements



Congressional Pedestal 2 Premier Line Lectern

Dimensions 25" w x 46" h x 23" d	
Features       Single sloped charcoal matrix work surface         As Shown       Gooseneck reading lamp         Rear locking hinged door       Two adjustable shelves         Electrical inlet w/6outlet strip       Electrical inlet w/6outlet strip         Cable management throughout       Black powder coat aluminum plate	
Finish shown A-1 grade plain sliced maple with KSI clear natural finish	
Options Premier Line finishes, select à la carte	
Image: Constraint of the second se	evation
	edestal 4
Pedestal 4     Prem       Dimensions 30" w x 48" h x 30" d     Image: Comparison of the second seco	nier Line Lectern
Features       Charcoal matrix work surface         As Shown       Touch screen turret         LCD touch panel mount w/plexiglass       Keyboard/mouse shelf         Side pull out shelf       Cable management throughout         Electrical inlet w/6 outlet strip       Context and the strip	
Finish shown A-1 grade plain sliced maple with KSI clear natural finish	
Options Premier Line finishes, select à la carte options	
Keyboard & side pull out shelves     Presenter's elevation	nt elevation
www.ksipro.comK 58 >Electronic devices are not included and are shown for illustrative purposes only. These models may be modified to suit your personal requirements	Proudly made in the USA from domestic & imported components



Exe	cutive	2
Premier	Line Lec	tern

Executive 2		
Dimensions	32" w x 48" h x 23.5" d	
	Single slope charcoal matrix work surface Undermount reading lamp Dual LCD monitor cutouts LCD clock Fixed height middle shelf Electrical inlet Cable management throughout 6 outlet electrical strip Tilt back casters	
Finish shown	A-1 grade plain sliced mahogany with KSI dark mahogany finish	
Options	Premier Line finishes, à la carte options	



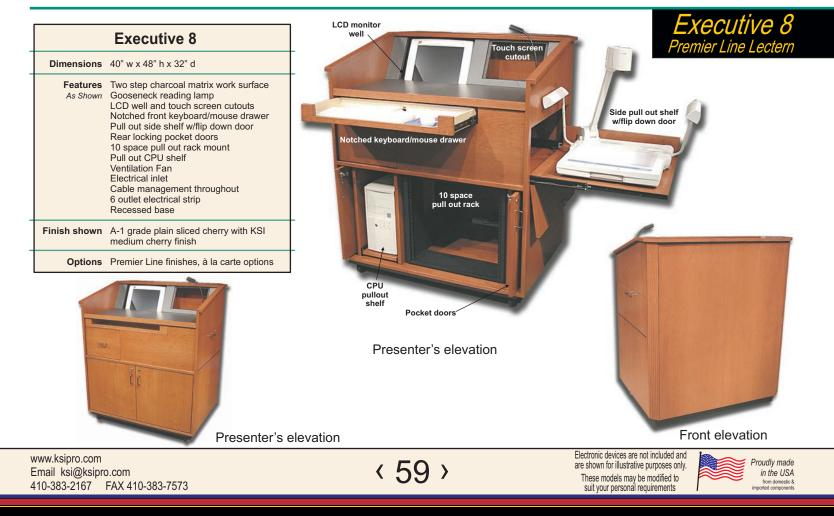


Presenter's elevation

Laser cut logo for the Joint Chiefs of Staff



Front elevation





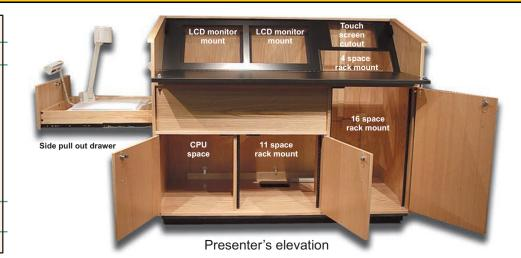


	Presidential		
Dimensions	36" w x 42" h x 30" d to 36" w x 48" h x 30" d		
Features As Shown	Solid wood dentil and fluted molding Three step charcoal matrix work surface Touch screen and interface cutouts Keyboard/mouse drawer Side pull out document camera drawer Cable management throughout 6 outlet electrical strip Electrically height adjustment		
Finish shown	A-1 grade plain sliced cherry with KSI dark cherry finish		
Options	Premier Line finishes, select à la carte options	Presenter's elevation	
			Front Elevation
Three step work v	with touch screen mounting and interface cutouts	Side Pull Out Drawer	➤ This model features Electrical Height Adjustment
		Front elevation	
S	tatesman 12-EL		Statesman 12-EL Premier Line Lectern
Features	32" w x 42" h x 32" d to 32" w x 50" h x 32" d Single slope charcoal matrix work surface Gooseneck reading lamp Dual XLR microphone inputs and outputs Side pull out shelf Electric height adjustment Electrical inlet Cable management throughout 6 outlet electrical strip Locking heavy duty swivel casters		
	A-1 grade plain sliced cherry with maple and walnut inlay w/KSI clear natural finish Premier Line finishes, select à la carte		
	options	Electrical	
	Comment of the second s	Dual XLR mic outputs	THIS HALLAND
	Side pull out shelf	Presenter's elevation Shown in raised position	
		This model features Electrical Height Adjustment	
Looking o	wivel casters		Front Elevation Shown in lowered position
www.ksipro.com Email ksi@ksipro		< 60 >	Electronic devices are not included and are shown for illustrative purposes only. These models may be modified to suit your personal requirements



Statesman 18 Premier Line Lectern

01-1		
Statesman 18		
Dimensions	60" w x 48" h x 32" d	
	Fold down security work surface Locking pull out side drawer 16 space rack, presenter's right 11 space rack, presenter's center CPU section, presenter's left Rear locking hinged doors Front locking access panel Ventilation Fan Electrical inlet Cable management throughout 6 outlet electrical strip Recessed black base	
Finish shown	A-1 grade plain sliced red oak with KSI clear natural finish	
Options	Premier Line finishes, à la carte options	





Г





Front elevation




Statesman 30		
Dimensions	60" w x 48" h x 32" d	
Features As Shown		
Finish shown	A-1 grade plain sliced maple with KSI clear natural finish	
Options	Premier Line finishes, à la carte options	



Front elevation

www.ksipro.com Email ksi@ksipro.com 410-383-2167 FAX 410-383-7573



Presenter's elevation

Statesman 30 has a large 60" size, great for classroom applications

< 61 >



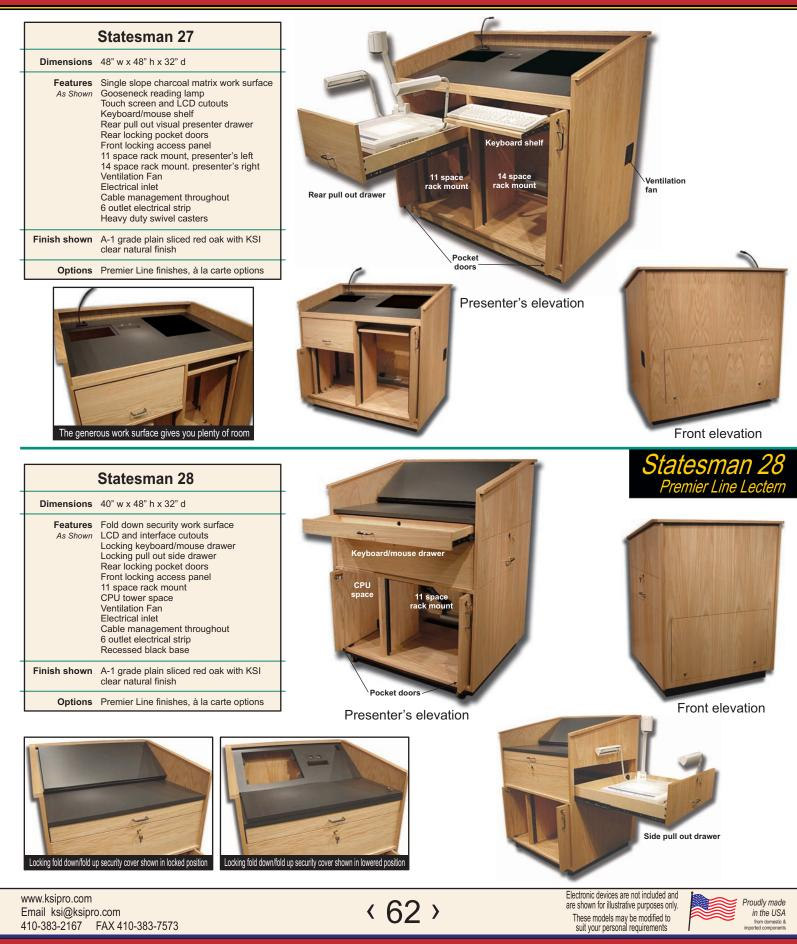
Presenter's elevation

Electronic devices are not included and are shown for illustrative purposes only. These models may be modified to suit your personal requirements





Statesmen 27 Premier Line Lectern





#### Diplomat 1 Premier Line Lectern

#### **Diplomat 1**

_		•
	Dimensions	28" w x 46" h x 26" d
	Features As Shown	Overhanging upper section Two step charcoal matrix work surface Touch screen cutout Cable management throughout 6 outlet electrical strip Heavy duty recessed swivel casters
	Finish shown	A-1 grade plain sliced cherry with KSI sunrise burnt cherry finish
	Options	Premier Line finishes, select à la carte options

Closeup of large chamfered corners

The KSI L-800-28 Diplomat Lectern features an overhanging top section with large perpendicular chamfered corners. The addition of an inset square pedestal creates a contemporary flair to this unique design.



Front elevation



Presenter's elevation





Premier Line Lectern





 -1	00	-25	SS

Premier Line Lectern with Sound System

	L-100-25SS
Dimensions	25" w x 48" h x 23.5" d
	Flat charcoal matrix work surface Gooseneck reading light One KSI 811-HP loudspeaker Super cardioid condenser microphone 60 watt mixer/amp with 6 inputs Storage section below the work surface Rear combination locking doors Right side combination lock access panel 11 space rack mount section Ventilation Fan Electrical inlet w/6 outlet power strip Cable management throughout Heavy duty swivel casters
Finish shown	A-1 grade plain sliced maple with KSI clear natural finish
Options	Premier Line finishes, select à la carte options

KSI's L-100-25SS is an ideal choice when a mobile lectern with a quality sound system is required. The front contains a KSI 811-HP near field loudspeaker giving you unsurpassed clarity and definition in this format. 60 watts of power and 6 inputs provide ample power and versatility. A super cardioid condenser microphone minimizes feedback which may occur due to the close proximity of the microphone and the loudspeaker.





Front elevation





www.ksipro.com Email ksi@ksipro.com 410-383-2167 FAX 410-383-7573



FED EX

< 65 >



National Museum of the Marine Corps







Mix Desk 25 Premier Line Portable Mixing Console Desk

Mix Desk 25Dimensions25" w x 46" h x 30" dFeatures As ShownLyper section for a sixteen channel audio mixing console Removable locking security cover with a storage section 13 space rack in lower section Rear locking door for mixer & rack access Ventilation fan Removable bottom access panel Cable management throughout Two 6 outlet electrical strips Heavy duty swivel castersFinish shownA-1 grade white maple with KSI clear maple finishOptionsPremier Line finishes, à la carte optionsFort Full	Presenter's Elevation	resenter's Elevation
Mix Desk 88Dimensions88" w x 48" h x 32" dFeatures As ShownCharcoal matrix laminate work surface Two 14 space rack mount sections Upper 12 space rack mount section Front locking access doors Two ventilation fans Removable bottom access panels Cable management throughout 6 outlet electrical strips 8 heavy duty swivel castersFinish shownA-1 grade white maple with KSI clear maple finishOptionsPremier Line finishes, à la carte optionsFortionsPremier Line finishes, à la carte options	12 space rack Large wo	
www.ksipro.com Email ksi@ksipro.com 410-383-2167 FAX 410-383-7573	< 66 >	Electronic devices are not included and are shown for illustrative purposes only. These models may be modified to suit your personal requirements



# Lectern Workstation 6

Premier Line Lectern

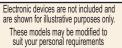
Lect	tern Workstation 6	Split work surface	
Dimensions	76" w x 48" h x 32" d		The second se
As Shown	Two step charcoal matrix work surface Two gooseneck reading lamp Two Locking keyboard/mouse drawer Locking pull out side drawer Rear locking pocket doors Front locking access panels Two 11 space rack mount sections Center adjustable shelf section Two ventilation fans Electrical inlet Cable management throughout Two 6 outlet electrical strips Heavy duty swivel casters	Adjustable shelf Keyboard drawers 11 space rack mount Adjustable shelves	11 space         rack mount    Side pull out drawer
	A-1 grade ribbon striped sapele with KSI medium mahogany finish		
Options	Premier Line finishes, à la carte options		
		Presenter's elevat	
	Presenter's elevation		Front elevation
Lect	tern Workstation 7	_	Lectern Workstation 7 Premier Line Lectern
Dimensions	96" w x 48" h x 32" d		
	Gray laminate work surface Two keyboard/mouse drawers Rear locking doors Front locking access panels Two 14 space rack mount sections Two CPU tower sections Two ventilation fans Three removable bottom access panels Cable management throughout 6 outlet electrical strip Recessed base	Sto Keyboard/mouse drawer	Right side is a mirror image of left side
Finish shown	A-1 grade ribbon striped sapele with KSI medium red mahogany finish	- 14 space - CPU rack mount	
Options	Premier Line finishes, à la carte options	space	
F	Presenter's elevation	Presenter's elevation	Front elevation
www.ksipro.com Email ksi@ksipro 410-383-2167	o.com FAX 410-383-7573	< 67 >	Electronic devices are not included and are shown for illustrative purposes only. These models may be modified to suit your personal requirements



Lectern Workstation 10		
Dimensions 80" w x 48" h x 32" d		
Features       Flat charcoal matrix work surface         As Shown       Keyboard/mouse shelf         Rear locking doors       Two adjustable shelf sections         Two CPU tower sections       Ventilation Fan         Electrical inlet       Cable management throughout         6 outlet electrical strip       Recessed base	Keyboard/mouse shelf     Storage space       CPU     Adjustable       shelves     mirror image of the left section	
Finish shown A-1 grade rift sawn oak with KSI medium oak finish		
<b>Options</b> Premier Line finishes, à la carte options		
Front elevation	Presenter's elevation	
Booz Allen Hamilton	Booz Allen Hamilton Premier Line Lectern	
Dimensions 160" w x 40" h x 32" d		
Features         Split aluminum laminate work surface           As Shown         Curved front           Cutouts for (2) Crestron 24" touch screen           11 space rack mount on the work surface           Mobile 11 space rack	Booz   Allen   Hamilton	
Finish shown Charcoal matrix laminate with metallic aluminum laminate work surface		
<b>Options</b> Premier Line finishes, select à la carte		
options	Front elevation	
options		
options	24" monitor cutout 11 space rack mount	
options	24" monitor cutout 24" monitor cutout	

When Booz Allen Hamilton required two large desks for their facilities, they looked to KSI to meet their needs. KSI worked closely with BAH integrators on the design and implementation for a clean, contemporary installation. The curved front is finished in charcoal matrix laminate. The work surface area is finished in a metallic aluminum laminate. The client identity is finished in brushed aluminum.









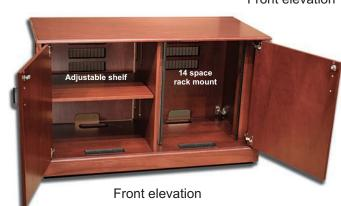
Credenza 2 Premier Line Credenza


Credenza 2		
Dimensions	48" w x 32" h x 24" d	
	Wood top with edge detail Detail moulding Left side adjustable shelf Right side 14 space rack mount Front locking doors Removable rear locking doors Cable management throughout	
Finish shown	A-1 grade ribbon sliced sapele with KSI red mahogany finish	
Options	Premier Line finishes, select à la carte options	















	Credenza 4		
Dimensions	60" w x 36" h x 20" d		
	Solid granite top Black inlays Two 18 space rack mount sections Two storage sections, left & right Front hinged doors Rear access panels Ventilation fans Cable management throughout 6 outlet electrical strip Recessed base		
Finish shown	A-1 grade plain sliced mahogany with a KSI custom color finish		Y
Options	Premier Line finishes, select à la carte options	Fro	ont elevation
	Detail of granite top	Adjustable 18 space shelf section Front elevation	Rear elevation
	Credenza 6		Credenza 6 Premier Line Credenza
Dimensions	72" w x 31.5" h x 23" d		
	Two 14 space rack mount sections One adjustable shelf section, centered Front locking hinged doors Rear access panels Ventilation fans Cable management throughout 6 outlet electrical strip 8 Heavy duty swivel casters	14 space rack mount	
Finish shown	A-1 grade plain sliced maple with KSI honey maple finish		
Options	Premier Line finishes, select à la carte options	Front elevation	
Cable slot	Rear elevation		Front elevation
www.ksipro.com Email ksi@ksipro 410-383-2167	o.com FAX 410-383-7573	< 70 >	Electronic devices are not included and are shown for illustrative purposes only. These models may be modified to suit your personal requirements



Credenza 7 Premier Line Credenza





Credenza 72M		
Dimensions	72" w x 31.5" h x 22" d	
	Electric pop up LCD mount Two 14 space rack mounts, left & right Keyboard/mouse drawer Center storage section Front locking doors Rear locking doors 4 Ventilation fans Cable management throughout Heavy duty swivel casters	
Finish shown	A-1 grade plain sliced cherry with KSI dark cherry finish	
Options	Premier Line finishes, select à la carte options	





Front elevation







Electric pop up LCD monitor mount, raised position



	Credenza 14
Dimensions	48" w x 72" h x 23" d
Features As Shown	Dual steel pole LCD mounting panel Simply bolt your mount to the flat panel Dual 14 space rack mounts Front locking doors Rear locking vented doors Cable management throughout 2-6 outlet power strip Heavy duty swivel casters
Finish shown	A-1 grade ribbon striped sapele with KSI dark mahogany finish
Options	Premier Line finishes, select à la carte options



www.ksipro.com Email ksi@ksipro.com 410-383-2167 FAX 410-383-7573





Electronic devices are not included and are shown for illustrative purposes only. These models may be modified to suit your personal requirements









	Credenza 12
Dimensions	72" w x 36" h x 20" d
	Red oak top with roman ogee edge profile Detail molding Eight upper storage drawers Four lower hanging file drawers Solid brass hardware
Finish shown	A-1 grade plain sliced red oak with KSI dark oak finish
Options	Premier Line finishes, select à la carte options





Front elevation

Credenza 12 and Executive Desk 4 are a great choice for the high end military office. These two pieces were installed at Fort Bragg.



E	Executive Desk 4	
Dimensions	60" w x 31" h x 72" d	
Features As Shown	Red oak work surface with roman ogee edge detail Detail molding Four upper maple storage drawers Two lower maple hanging file drawers Cable well and management throughout Seven pieces field assemble with bolts and tee nuts	
Finish shown	A-1 grade plain sliced red oak with KSI dark oak finish	
Options	Premier Line finishes, Select à la carte options	





< 73 >

Electronic devices are not included and are shown for illustrative purposes only. These models may be modified to suit your personal requirements





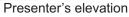
PD-72BC	Bow	Front
Premier Line	Presenta	tion Desk

D	<b>D</b> -'	72P	C	Bo		ro	nt
<b>F</b>	<b>D</b> -			DU	VV I	IU	

Dimensions	70" w x 36.75" h x 36" d
Features As Shown	Two step adjustable charcoal matrix work surface Cable cubby cutout Two (2) keyboard shelves Swing out 24" LCD monitor on the front Cable management throughout 6 outlet electrical strip Heavy duty swivel casters
Finish shown	AA grade quartered steamed beech, Charcoal matrix laminate
Options	Premier Line finishes, à la carte options

Tapered curved sides with 6 curved front panels and deep black reveals give this presentation desk a striking appearance. The front mounted monitor is used to display information during a television broadcast. The work surface can hold two 24" monitors and is adjustable in its viewing angle.









The work surface is adjustable enabling different monitor viewing angles



elevation Electronic devices are not included and are shown for illustrative purposes only.

These models may be modified to suit your personal requirements



www.ksipro.com Email ksi@ksipro.com 410-383-2167 FAX 410-383-7573

< 74 >



Image: With the second secon
PR-Desk 4LR is designed to sit against right sided wall in the rear of a room. Th operator has plenty of desk space and 3 spaces of rack mounting provide plenty of
PR-Desk 4LR is designed to sit against right sided wall in the rear of a room. Th operator has plenty of desk space and 3 spaces of rack mounting provide plenty of
PR-Desk 4LR is designed to sit against right sided wall in the rear of a room. Th operator has plenty of desk space and 3 spaces of rack mounting provide plenty of
PR-Desk 4LR is designed to sit against right sided wall in the rear of a room. Th operator has plenty of desk space and 3 spaces of rack mounting provide plenty of
PR-Desk
Premier Line Presentation D
Ideal for educational environments



www.ksipro.com Email ksi@ksipro.com 410-383-2167 FAX 410-383-7573



< 75 >



Electronic devices are not included and are shown for illustrative purposes only. These models may be modified to suit your personal requirements





Premier Line Presentation Desk

PR-Desk96A





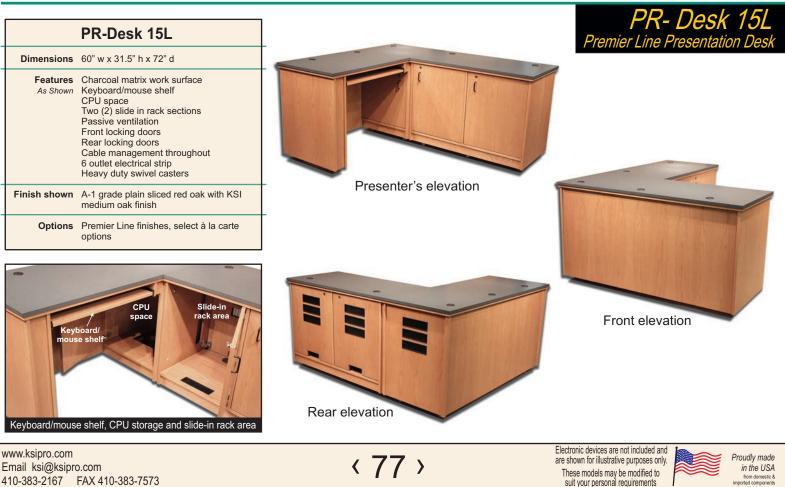
	PR-Desk 10
Dimensions	96" w x 31.5" h x 28" d
Features As Shown	Charcoal matrix laminate work surface with solid cherry bullnose Two (2) 14 space rack mounts Front locking doors Rear locking doors Passive ventilation Cable management throughout 6 outlet electrical strip
Finish shown	A-1 grade plain sliced cherry with KSI burnt cherry finish
Options	Premier Line finishes, select à la carte options





Front elevation





Email ksi@ksipro.com 410-383-2167 FAX 410-383-7573

These models may be modified to suit your personal requirements



PR-Desk 10

Premier Line Presentation D



<i>P</i> /	R-Desk	<i>89A</i>
Premier Li	ine Presente	er's Desk

	PR-Desk 89A
Dimensions	89" w x 31.5" h x 30" d
Features As Shown	Light gray laminate work surface Solid cherry bull nose on presenter's side Touch screen drawer Keyboard/mouse shelf Pullout document camera drawer 13 space rack, presenter's left 10 space rack, presenter's left CPU space, presenter's right CPU space, presenter's right Ventilation fans Cable management throughout 6 outlet electrical strip
Finish shown	A-1 grade plain sliced cherry with KSI dark cherry finish
Options	Premier Line finishes, select à la carte options



Presenter's elevation

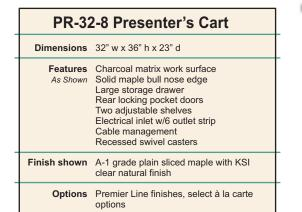






. .







www.ksipro.com

Email ksi@ksipro.com

410-383-2167 FAX 410-383-7573

Presenter's elevation

Front elevation





Presenter's elevation

< 78 >

Electronic devices are not included and are shown for illustrative purposes only. These models may be modified to suit your personal requirements





Premier Line	Presenter's	Cart

PR-441

PR-44L Presenter's Cart	
Dimensions	44" w x 42" h x 23" d
Features As Shown	Charcoal matrix work surface Keyboard/mouse shelf Pull out shelf 15 space rack, presenter's right Adjustable shelves, presenter's left Removable front access panel Removable bottom access panel Cable management throughout 6 outlet electrical strip Recessed swivel casters
Finish shown	A-1 grade plain sliced cherry with KSI medium cherry finish
Options	Premier Line finishes, select à la carte options



Front elevation



Presenter's elevation







Presenter's elevation



	PR-55-9 Presenter's Cart	
_	111-51	
	Dimensions	55" w x 32" h x 30" d
		Charcoal matrix work surface Large locking storage drawer Lower storage section w/adjustable shelf 15 space rack mount Rear locking doors Front locking vented door Electrical inlet w/6 outlet strip Cable managment Recessed swivel casters
	Finish shown	A-1 grade plain sliced red oak with KSI clear natural finish
	Options	Premier Line finishes, select à la carte options





#### Presenter's elevation





Presenter's elevation







Proudly made in the USA from domestic & imported components

www.ksipro.com Email ksi@ksipro.com 410-383-2167 FAX 410-383-7573



Premier Line Conference Table

V-240T

V-2	40T V Shape Table		36"
Features	36" w to 94" w x 31" h x 240" l Book matched cherry top KSI leg and I beam construction Smooth bull nose edge treatment 3" radius corners 3 piece top 8 space rack moount Ventilation fan Interface box cutouts Access panels for floor boxes	KSI Conference Tables are hand crafted to the highest of standards. Only the choicest veneers and solids are utilized assuring you unsurpassed quality and value. Any size, any shape, we can deliver what you need to	
	A-1 grade plain sliced cherry with KSI dark cherry finish Premier Line finishes, select à la carte options	your exact specifications.	
	B space rack mount Closeup of rack mount	Removable access panels	94"
W-	120T Wedge Table	-	<i>W-120T</i> <i>Premier Line Conference Table</i>
Features	36" w to 48" w x 31" h x 120" I Book matched black walnut top KSI solid wedge base construction Smooth bull nose edge treatment 3" radius corners 1 piece top Access panels for connection to floor boxes		
Finish shown	A-1 grade plain sliced black walnut with KSI's clear natural finish	36%	
Options	Premier Line finishes, select à la carte options		
		temovable ccess panel	
www.ksipro.com Email ksi@ksipro 410-383-2167	o.com FAX 410-383-7573	< 80 >	Electronic devices are not included and are shown for illustrative purposes only. These models may be modified to suit your personal requirements



Premier Line Conference Table

RT-1441

### RT-144 Race Track Table

Dimensions	144" l x 60" w x 31" h
	Premium book matched two piece top Bull nose solid wood edging KSI <i>I</i> beam construction Removable floor access panels Notches for floor track
Finish shown	AA grade ribbon sliced sapele with KSI dark mahogany finish
Options	Premier line finishes, select à la carte options
	options

60'



144"



KSI race track conference tables are a great choice for large rooms. The smooth shape of the top allows chairs to be placed all the way around. You can order any size to suite any room. Give us a call or email for a custom quote and specification for your next job.

< 81 >

Electronic devices are not included and are shown for illustrative purposes only. These models may be modified to suit your personal requirements



31"



R-60T Premier Line Conference Table





40"w x 32"d x 48" h

Stainless steel reveal

Keyboard/mouse shelf Rear locking doors

Large lower storage section Heavy duty locking casters

KSI ribbon striped Makore with KSI Clear Finish

Split work surface for an LCD monitor and cable cubby

### More Premier Line Furniture





Presenter's Elevation

Front Elevation

KSI Delegate 32 NIH 32"w x 23-1/2"d x 48" h Black laminate reveal KSI ribbon striped Sapele with KSI Clear Finish KSI installed sound system with 6 channel mixer and 100 watt power Heavy duty casters



#### KSI Statesman 59NY

59"w x 32"d x 56" hl KSI ribbon striped Sapele with KSI Dark Mahogany finish Large work surface with a turret for a switcher Keyboard/mouse shelf Rear locking doors with large storage section Cantilevered "step" with solid bronze trim

Presenter's Elevation



KSI Statesman 12EL-3 32"w x 32"d x 42" to 50" hl KSI Red Walnut with Black striping and Maple corners Electrical height adjustment Side Pull out shelf Fully recessed swivel casters



www.ksipro.com Email ksi@ksipro.com 410-383-2167 FAX 410-383-7573





# Visit our Website at:

## www.KSIPRO.com



3403 Sinclair Lane Baltimore, MD. 21213 410.383.2167 Fax 410.383.7573 Email ksi@ksipro.com